TELEGRAPH SYSTEMS ON NETWORKS AND PORT-HAMILTONIANS. II. NETWORK REALIZABILITY

Jacek Banasiak

Department of Mathematics and Applied Mathematics, University of Pretoria Pretoria, South Africa
Institute of Mathematics, Łódź University of Technology Łódź, Poland
International Scientific Laboratory of Applied Semigroup Research

International Scientific Laboratory of Applied Semigroup Research South Ural State University, Chelyabinsk, Russia

Adam Błoch

Institute of Mathematics, Łódź University of Technology Łódź, Poland

(Communicated by Gui-Qiang Chen)

ABSTRACT. Hyperbolic systems on networks often can be written as systems of first order equations on an interval, coupled by transmission conditions at the endpoints, also called port-Hamiltonians. However, general results for the latter have been difficult to interpret in the network language. The aim of this paper is to derive conditions under which a port-Hamiltonian with general linear Kirchhoff's boundary conditions can be written as a system of 2×2 hyperbolic equations on a metric graph Γ . This is achieved by interpreting the matrix of the boundary conditions as a potential map of vertex connections of Γ and then showing that, under the derived assumptions, that matrix can be used to determine the adjacency matrix of Γ .

1. **Introduction.** In this paper we study systems of linear hyperbolic equations on a bounded interval, say, (0,1), sometimes referred to as port-Hamiltonians, see for example [14], and the role is played by the boundary conditions coupling the incoming and outgoing Riemann invariants determined by the system at the endpoints x = 0 and x = 1. In particular, we consider the set of equations

$$\partial_t \begin{pmatrix} \boldsymbol{v} \\ \boldsymbol{\varpi} \end{pmatrix} = \begin{pmatrix} -C_+ & 0 \\ 0 & C_- \end{pmatrix} \partial_x \begin{pmatrix} \boldsymbol{v} \\ \boldsymbol{\varpi} \end{pmatrix}, \quad 0 < x < 1, \ t > 0, \tag{1a}$$

$$\Xi(\boldsymbol{v}(0,t),\boldsymbol{\varpi}(1,t),\boldsymbol{v}(1,t),\boldsymbol{\varpi}(0,t))^T = 0, \quad t > 0,$$
(1b)

$$\mathbf{v}(x,0) = \mathring{\mathbf{v}}(x), \ \mathbf{\varpi}(x,0) = \mathring{\mathbf{\varpi}}(x) \quad 0 < x < 1, \tag{1c}$$

where \boldsymbol{v} and $\boldsymbol{\varpi}$ are the Riemann invariants flowing from 0 to 1 and from 1 to 0, respectively, C_+ and C_- are $m_+ \times m_+$ and $m_- \times m_-$ diagonal matrices with

 $^{2020\} Mathematics\ Subject\ Classification.$ Primary: 35R02, 05C50; Secondary: 35F46, 05C90. Key words and phrases. Hyperbolic systems on networks, 1-D hyperbolic systems, graph realizability, line graphs, adjacency matrix.

J. B. acknowledges partial support from the National Science Centre of Poland Grant 2017/25/B/ST1/00051 and the National Research Foundation of South Africa Grant 82770. The research was completed while A. B. was a doctoral candidate in the Interdisciplinary Doctoral School at Łódź University of Technology, Poland.

positive entries and, with $2m = m_+ + m_-$, Ξ is a $2m \times 4m$ matrix relating outgoing $\boldsymbol{v}(0), \boldsymbol{\varpi}(1)$ and incoming $\boldsymbol{v}(1), \boldsymbol{\varpi}(0)$ boundary values so that (1b) can be written as

$$\Xi_{out}(\boldsymbol{v}(0,t),\boldsymbol{\varpi}(1,t))^T + \Xi_{in}(\boldsymbol{v}(1,t),\boldsymbol{\varpi}(0,t))^T = 0, \quad t > 0.$$
 (2)

An important class of such problems arises from dynamical systems on metric graphs. Let Γ be a graph with r vertices $\{\mathbf{v}_j\}_{1 \leq j \leq r} =: \Upsilon$ and m edges $\{e_j\}_{1 \leq j \leq m}$ (identified with (0,1) through a suitable parametrization). The dynamics on each edge e_j is described by

$$\partial_t \mathbf{p}^j + \mathcal{M}^j \partial_x \mathbf{p}^j = 0, \quad 0 < x < 1, \ t > 0, \ 1 \le j \le m, \tag{3}$$

where $\mathbf{p}^j = (p_1^j, p_2^j)^T$ and $\mathcal{M}^j = (M_{lk}^j)_{1 \le k, l \le 2}$ are defined on [0, 1] and $\mathcal{M}^j(x)$ is a strictly hyperbolic real matrix for each $x \in [0, 1]$ and $1 \le j \le m$. System (3) is complemented with initial conditions and suitable transmission conditions coupling the values of \mathbf{p}^j at the vertices which the edges \mathbf{e}_j are incident to. Then, (1) can be obtained from (3) by diagonalization so that (suitably re-indexed) \mathbf{v} and \mathbf{w} are the Riemann invariants (see [7, Section 1.1]) of $\mathbf{p} = (\mathbf{p}^j)_{1 \le j \le m}$.

Such problems have been a subject of intensive research, both from the dynamics on graphs, [1, 10, 5, 4, 11, 17, 19], and the 1-D hyperbolic systems, [7, 21, 15, 14], points of view. However, there is hardly any overlap, as there seems to be little interest in the network interpretation of the results in the latter, while in the former the conditions on the Riemann invariants seem to be "difficult to adapt to the case of a network", [11, Section 3].

The main aim of this paper, as well as of the preceding one [2] is to bring together these two approaches. In [2] we have provided explicit formulae allowing for a systematic conversion of Kirchhoff's type network transmission conditions to (1b) in such a way that the resulting system (1) is well-posed. We also gave a proof of the well-posedness on any L_p , $1 \le p < \infty$, which, in contrast to [21], is purely based on an operator semigroup approach. For notational clarity, we focused on 2×2 hyperbolic systems on each edge but the method works equally well for systems of arbitrary (finite) dimension. In this paper we are concerned with the reverse question, that is, to determine under what assumptions on Ξ , (1) describes a network dynamics given by 2×2 hyperbolic systems on each edge, coupled by Kirchhoff's transmission conditions at incident vertices.

To briefly describe the content of the paper, we observe that if the matrix $\Xi =$ $\{\xi_{ij}\}_{1\leq i\leq 2m, 1\leq j\leq 4m}$ in (1b) describes transmission conditions at the vertices of a graph, say Γ , on whose edges we have 2×2 systems of hyperbolic equations, then we should be able to group the indices j into pairs $\{j',j''\}$ corresponding to the edges of Γ on which we have 2×2 systems for the components j' and j'' of (v, ϖ) . Thus, in a sense, the columns of Ξ determine the edges of Γ . It follows that it is easier to split the reconstruction of Γ into two steps and first build a digraph Γ , where each column index j of Ξ is associated with an arc, say ε^{j} , on which we have a first order system for either v_i or ϖ_i . Thus, the main problem is to construct vertices of Γ (and Γ) which should be somehow determined by a partition of the row indices of Ξ . To do this, we observe that the coefficients of Ξ represent a map of connections of the edges in the sense that, roughly speaking, if $\xi_{ij} \neq 0$ and $\xi_{ik} \neq 0$, then arcs ε^j and ε^k are incident to the same vertex and, if they are incoming to it, then they cannot be incoming to any other vertex. A difficulty here is that while for the flow to occur from, say, ε^j to ε^k , these arcs must be incident to the same vertex but the converse may not hold, that is, for ε^j incoming to and ε^k outgoing from the same \mathbf{v} , the flow from ε^j may not enter ε^k but go to other outgoing arcs. To avoid such a case, in this paper we formulate conditions ensuring that the flow connectivity at each vertex is the same as the graph connectivity. This assumption yields a relatively simple criterion for the reconstruction of Γ , which is that

$$\widehat{\left(\widehat{\mathbf{\Xi}_{out}}
ight)^T}\widehat{\mathbf{\Xi}_{in}}$$

is the adjacency matrix of a line graph (where for a matrix \mathcal{A} , $\widehat{\mathcal{A}}$ is obtained by replacing non-zero entries of \mathcal{A} by 1.) This, together with some technical assumptions, allows us to apply the theory of [13], see also [6, Theorem 4.5.1], to construct first Γ and then Γ in such a way that (2) can be localized at each vertex of Γ in a way which is consistent with (1a).

The main idea of this paper is similar to that of [3]. However, [3] dealt with first order problems with (2) solved with respect to the outgoing data. Here, we do not make this assumption and, while (1) technically is one-dimensional, having reconstructed Γ , we still have to glue together its pairs of arcs to obtain the edges of Γ in such a way that the corresponding pairs of solutions of (1a) are Riemann invariants of 2×2 systems on Γ . Another difficulty in the current setting is potential presence of sources and sinks in Γ . Their structure is not reflected in the line graph, [3], and reconstructing them in a way consistent with a system of 2×2 equations on Γ is technically involved.

The paper is organized as follows. In Section 2 we briefly recall the notation and relevant results from [2]. Section 3 contains the main result of the paper. In Appendix we recall basic results on line graphs in the interpretation suitable for the considerations of the paper.

2. Notation, definitions and earlier results. We consider a network represented by a finite, connected and simple (without loops and multiple edges) metric graph Γ with r vertices $\{\mathbf{v}_j\}_{1\leq j\leq r}=: \Upsilon$ and m edges $\{e_j\}_{1\leq j\leq m}$. We denote by $E_{\mathbf{v}}$ the set of edges incident to \mathbf{v} , let $J_{\mathbf{v}}=\{j;\ e_j\in E_{\mathbf{v}}\}$ and $|E_{\mathbf{v}}|=|J_{\mathbf{v}}|$ be the valency of \mathbf{v} . We identify the edges with unit intervals through sufficiently smooth invertible functions $l_j:e_j\mapsto [0,1]$. In particular, we call \mathbf{v} with $l_j(\mathbf{v})=0$ the tail of e_j and the head if $l_j(\mathbf{v})=1$. On each edge e_j we consider the system (3). Let $\lambda_-^j<\lambda_+^j$ be the eigenvalues of $M^j,1\leq j\leq m$ (the strict inequality is justified by the strict hyperbolicity of M^j). The eigenvalues can be of the same sign as well as of different signs. In the latter case, we have $\lambda_-^j<0<\lambda_+^j$. By $f_\pm^j=(f_{\pm,1}^j,f_{\pm,2}^j)^T$ we denote the eigenvectors corresponding to λ_+^j , respectively, and by

$$\mathcal{F}^{j} = \begin{pmatrix} f_{+,1}^{j} & f_{-,1}^{j} \\ f_{+,2}^{j} & f_{-,2}^{j} \end{pmatrix},$$

the diagonalizing matrix on each edge. The Riemann invariants $\mathbf{u}^j = (u_1^j, u_2^j)^T, 1 \le j \le m$, are defined by

$$\mathbf{u}^{j} = (\mathcal{F}^{j})^{-1} \mathbf{p}^{j} \text{ and } \mathbf{p}^{j} = \begin{pmatrix} f_{+,1}^{j} u_{1}^{j} + f_{-,1}^{j} u_{2}^{j} \\ f_{+,2}^{j} u_{1}^{j} + f_{-,2}^{j} u_{2}^{j} \end{pmatrix}.$$
(4)

Then, we diagonalize (3) and, discarding lower order terms, we consider

$$\partial_t \mathbf{u}^j = \mathcal{L}^j \partial_x \mathbf{u}^j = \begin{pmatrix} -\lambda_+^j & 0\\ 0 & -\lambda_-^j \end{pmatrix} \partial_x \mathbf{u}^j, \tag{5}$$

for each $1 \le j \le m$.

Remark 1. We refer an interested reader to [7, Section 1.1] for a detailed construction of the Riemann invariants for a general 1 - D hyperbolic system and the explanation of the name.

2.1. The boundary conditions. The most general linear local boundary conditions at $\mathbf{v} \in \Upsilon$ are given by

$$\mathbf{\Phi}_{\mathbf{v}} \mathbf{p}(\mathbf{v}) = 0, \tag{6}$$

where $\mathbf{p} = ((p_1^j, p_2^j)_{1 \leq j \leq m})^T$ and the real matrix $\mathbf{\Phi}_{\mathbf{v}}$ is given by

$$\mathbf{\Phi}_{\mathbf{v}} := \begin{pmatrix} \phi_{\mathbf{v},1}^{j_1} & \varphi_{\mathbf{v},1}^{j_1} & \dots & \phi_{\mathbf{v},1}^{j_{|J_{\mathbf{v}}|}} & \varphi_{\mathbf{v},1}^{j_{|J_{\mathbf{v}}|}} \\ \vdots & \vdots & \vdots & \vdots \\ \phi_{\mathbf{v},k_{\mathbf{v}}}^{j_1} & \varphi_{\mathbf{v},k_{\mathbf{v}}}^{j_1} & \dots & \phi_{\mathbf{v},k_{\mathbf{v}}}^{j_{|J_{\mathbf{v}}|}} & \varphi_{\mathbf{v},k_{\mathbf{v}}}^{j_{|J_{\mathbf{v}}|}} \end{pmatrix},$$
(7)

where $J_{\mathbf{v}} = \{j_1, \dots, j_{|J_{\mathbf{v}}|}\}$ and $k_{\mathbf{v}}$ is a parameter determined by the problem. The difficulty with such a formulation is that it is not immediately clear what properties $\Phi_{\mathbf{v}}$ should have to ensure well-posedness of the hyperbolic problem for which (6), $\mathbf{v} \in \Upsilon$, serve as boundary conditions. There are various ways tackling this difficulty. For example, in [20, 11] conditions are imposed directly on $\Phi_{\mathbf{v}}$ to ensure specific properties, such as dissipativity, of the resulting initial boundary value problem. However, we follow the paradigm introduced in [7, Section 1.1.5.1] and require that at each vertex all outgoing data must be determined by the incoming data. Since for a general system (3) it is not always obvious which data are outgoing and which are incoming at a vertex, we write (6) in the equivalent form using the Riemann invariants $\mathbf{u} = \mathcal{F}^{-1}\mathbf{p}$, as

$$\Psi_{\mathbf{v}} u(\mathbf{v}) := \Phi_{\mathbf{v}} \mathcal{F}(\mathbf{v}) u(\mathbf{v}) = 0. \tag{8}$$

For Riemann invariants, we can define their outgoing values at \mathbf{v} as follows.

Definition 2.1. Let $\mathbf{v} \in \Upsilon$. The following values $u_k^j(\mathbf{v}), j \in J_{\mathbf{v}}, k = 1, 2$, are outgoing at \mathbf{v} .

If	$\lambda_+^j > \lambda^j > 0$	$\lambda_+^j > 0 > \lambda^j$	$0 > \lambda_+^j > \lambda^j$
$l_j(\mathbf{v}) = 0$	$u_1^j(\mathbf{v}), u_2^j(\mathbf{v})$	$u_1^j(\mathbf{v})$	none
$l_j(\mathbf{v}) = 1$	none	$u_2^j(\mathbf{v})$	$u_1^j(\mathbf{v}), u_2^j(\mathbf{v})$

Denote by α_j the number of positive eigenvalues on e_j . Then, we see that for a given vertex \mathbf{v} with valence $|J_{\mathbf{v}}|$ the number of outgoing values is given by

$$k_{\mathbf{v}} := \sum_{j \in J_{\mathbf{v}}} (2(1 - \alpha_j)l_j(\mathbf{v}) + \alpha_j). \tag{9}$$

Definition 2.2. We say that \mathbf{v} is

- a sink if either $\alpha_j = 2$ and $l_j(\mathbf{v}) = 1$ or $\alpha_j = 0$ and $l_j(\mathbf{v}) = 0$ for all $j \in J_{\mathbf{v}}$;
- a source if either $\alpha_j = 0$ and $l_j(\mathbf{v}) = 1$ or $\alpha_j = 2$ and $l_j(\mathbf{v}) = 0$ for all $j \in J_{\mathbf{v}}$;
- a transient (or internal) vertex if it is neither a source nor a sink.

We denote the sets of sources, sinks and transient vertices by Υ_s, Υ_z and Υ_t , respectively.

We observe that if $\mathbf{v} \in \Upsilon_z$, then $k_{\mathbf{v}} = 0$ (so that no boundary conditions are imposed at a sink), while if $\mathbf{v} \in \Upsilon_s$, then $k_{\mathbf{v}} = 2|J_{\mathbf{v}}|$.

A typical example of (8) is Kirchhoff's law that requires that the total inflow rate into a vertex must equal the total outflow rate from it. Its precise formulation depends on the context, we refer to [8, Chapter 18] for a detailed description in the context of flows in networks. Since it provides only one equation, in general it is not sufficient to ensure the well-posedness of the problem. So, we introduce the following definition.

Definition 2.3. We say that p satisfies a generalized Kirchhoff conditions at $\mathbf{v} \in$ $\Upsilon \setminus \Upsilon_z$ if, for $u = \mathcal{F}^{-1}p$, (8) is satisfied for some matrix $\Phi_{\mathbf{v}} = \Psi_{\mathbf{v}}\mathcal{F}^{-1}$ with $k_{\mathbf{v}}$ given by (9).

To realize the requirement that the outgoing values should be determined by the incoming ones, we have to analyze the structure of $\Psi_{\mathbf{v}}$. Let us introduce the partition

$$\{1, \dots, m\} =: J_1 \cup J_2 \cup J_0, \tag{10}$$

where $j \in J_1$ if $\alpha_j = 1, j \in J_2$ if $\alpha_j = 2$ and $j \in J_0$ if $\alpha_j = 0$. This partition induces the corresponding partition of each $J_{\mathbf{v}}$ as

$$J_{\mathbf{v}} := J_{\mathbf{v},1} \cup J_{\mathbf{v},2} \cup J_{\mathbf{v},0}.$$

We also consider another partition $J_{\mathbf{v}} = J_{\mathbf{v}}^0 \cup J_{\mathbf{v}}^1$, where $j \in J_{\mathbf{v}}^0$ if $l_j(\mathbf{v}) = 0$ and $j \in J_{\mathbf{v}}^1$ if $l_j(\mathbf{v}) = 1$. Then, we can give an alternative expression for $k_{\mathbf{v}}$ as

$$k_{\mathbf{v}} = \sum_{j \in J_{\mathbf{v}}^{0}} \alpha_{j} + \sum_{j \in J_{\mathbf{v}}^{1}} (2 - \alpha_{j}) = |J_{\mathbf{v},1}| + 2(|J_{\mathbf{v}}^{0} \cap J_{\mathbf{v},2}| + |J_{\mathbf{v}}^{1} \cap J_{\mathbf{v},0}|).$$
(11)

Then, by [2, Lemma 3.6],

- (i) u₁^j(0) is outgoing if and only if j ∈ (J_{v,1} ∪ J_{v,2}) ∩ J_v⁰,
 (ii) u₂^j(0) is outgoing if and only if j ∈ J_{v,2} ∩ J_v⁰,
- (iii) $u_1^j(1)$ is outgoing if and only if $j \in J_{\mathbf{v},0} \cap J_{\mathbf{v}}^1$
- (iv) $u_2^j(1)$ is outgoing if and only if $j \in (J_{\mathbf{v},1} \cup J_{\mathbf{v},0}) \cap J_{\mathbf{v}}^1$.

We introduce the block diagonal matrix

$$\tilde{\mathcal{F}}_{out}(\mathbf{v}) = \operatorname{diag}\{\tilde{\mathcal{F}}_{out}^{j}(\mathbf{v})\}_{j \in J_{\mathbf{v}}},$$
(12)

where

where
$$\tilde{\mathcal{F}}_{out}^{j}(\mathbf{v}) = \left\{ \begin{array}{cccc} \begin{pmatrix} 0 & 0 \\ 0 & 0 \end{pmatrix} & \text{if} & j \in (J_{\mathbf{v},0} \cap J_{\mathbf{v}}^{0}) \cup (J_{\mathbf{v},2} \cap J_{\mathbf{v}}^{1}), \\ \begin{pmatrix} f_{+,1}^{j}(l_{j}(\mathbf{v})) & f_{-,1}^{j}(l_{j}(\mathbf{v})) \\ f_{+,2}^{j}(l_{j}(\mathbf{v})) & f_{-,2}^{j}(l_{j}(\mathbf{v})) \end{pmatrix} & \text{if} & j \in (J_{\mathbf{v},0} \cap J_{\mathbf{v}}^{1}) \cup (J_{\mathbf{v},2} \cap J_{\mathbf{v}}^{0}), \\ \begin{pmatrix} f_{+,1}^{j}(0) & 0 \\ f_{+,2}^{j}(0) & 0 \\ 0 & f_{-,2}^{j}(1) \end{pmatrix} & \text{if} & j \in J_{\mathbf{v},1} \cap J_{\mathbf{v}}^{0}, \\ \begin{pmatrix} 0 & f_{-,1}^{j}(1) \\ 0 & f_{-,2}^{j}(1) \end{pmatrix} & \text{if} & j \in J_{\mathbf{v},1} \cap J_{\mathbf{v}}^{1}. \end{array} \right.$$

Further, by $\mathcal{G}_{out}(\mathbf{v})$ we denote the contraction of $\tilde{\mathcal{G}}_{out}(\mathbf{v})$; that is, the $2|J_{\mathbf{v}}| \times k_{\mathbf{v}}$ matrix obtained from $\tilde{\mathcal{F}}_{out}(\mathbf{v})$ by deleting $2|J_{\mathbf{v}}| - k_{\mathbf{v}}$ zero columns, and then define $\mathcal{F}_{in}(\mathbf{v})$ as the analogous contraction of $\mathcal{F}(\mathbf{v}) - \mathcal{F}_{out}(\mathbf{v})$.

In a similar way, we extract from $u(\mathbf{v})$ the outgoing boundary values $\widetilde{u}_{out}(\mathbf{v}) = (\widetilde{u}_{out}^j(\mathbf{v}))_{j \in J_{\mathbf{v}}}$ by

$$\widetilde{\boldsymbol{u}}_{out}^{j}(\mathbf{v}) = \left\{ \begin{array}{ccc} (0,0)^{T} & \text{if} & j \in (J_{\mathbf{v},0} \cap J_{\mathbf{v}}^{0}) \cup (J_{\mathbf{v},2} \cap J_{\mathbf{v}}^{1}), \\ (u_{1}^{j}(l_{j}(\mathbf{v})), u_{2}^{j}(l_{j}(\mathbf{v})))^{T} & \text{if} & j \in (J_{\mathbf{v},0} \cap J_{\mathbf{v}}^{1}) \cup (J_{\mathbf{v},2} \cap J_{\mathbf{v}}^{0}), \\ (u_{1}^{j}(0), 0)^{T} & \text{if} & j \in J_{\mathbf{v},1} \cap J_{\mathbf{v}}^{0}, \\ (0, u_{2}^{j}(1))^{T} & \text{if} & j \in J_{\mathbf{v},1} \cap J_{\mathbf{v}}^{1}, \end{array} \right.$$

and $\widetilde{u}_{in}(\mathbf{v}) = u(\mathbf{v}) - \widetilde{u}_{out}(\mathbf{v})$. As above, we define $u_{out}(\mathbf{v})$ to be the vector in $\mathbb{R}^{k_{\mathbf{v}}}$ obtained by discarding the zero entries in $\widetilde{u}_{out}(\mathbf{v})$, as described above and, similarly, $u_{in}(\mathbf{v})$ is the vector in $\mathbb{R}^{2|J_{\mathbf{v}}|-k_{\mathbf{v}}}$ obtained from $\widetilde{u}_{in}(\mathbf{v})$.

Proposition 1. [2, Proposition 3.8] The boundary system (8) at $\mathbf{v} \in \Upsilon \setminus \Upsilon_z$ is equivalent to

$$\mathbf{\Phi}_{\mathbf{v}}\mathcal{F}_{out}(\mathbf{v})\mathbf{u}_{out}(\mathbf{v}) + \mathbf{\Phi}_{\mathbf{v}}\mathcal{F}_{in}(\mathbf{v})\mathbf{u}_{in}(\mathbf{v}) = 0$$
(13)

and hence it uniquely determines the outgoing values of $\mathbf{u}(\mathbf{v})$ at \mathbf{v} as defined by Definition 2.1 if and only if

$$\Phi_{\mathbf{v}}\mathcal{F}_{out}(\mathbf{v})$$
 is nonsingular. (14)

In this case,

$$\mathbf{u}_{out}(\mathbf{v}) = -(\mathbf{\Phi}_{\mathbf{v}} \mathcal{F}_{out}(\mathbf{v}))^{-1} \mathbf{\Phi}_{\mathbf{v}} \mathcal{F}_{in}(\mathbf{v}) \mathbf{u}_{in}(\mathbf{v}). \tag{15}$$

To pass from (3) with Kirchhoff's boundary conditions at each vertex $\mathbf{v} \in \Upsilon \setminus \Upsilon_z$ to (1) we have to write the former in a global form. Assuming the vertices in $\Upsilon \setminus \Upsilon_z$ are ordered as $\{\mathbf{v}_1, \dots, \mathbf{v}_{r'}\}$, we define $\Psi' = \operatorname{diag}\{\Psi_{\mathbf{v}}\}_{\mathbf{v} \in \Upsilon \setminus \Upsilon_z}$ and $\gamma u = ((u(\mathbf{v}))_{\mathbf{v} \in \Upsilon \setminus \Upsilon_z})^T$ and write (8) as

$$\mathbf{\Psi}'\gamma\mathbf{u} = 0. \tag{16}$$

We note that the function values that are incoming at $\mathbf{v} \in \Upsilon_z$ do not influence any outgoing data. However, to keep the track of all vertex values, we extend $\mathbf{\Psi}'$ with zero columns corresponding to edges coming to sinks and denote such an extended matrix by $\mathbf{\Psi}$. Since, by the hand shake lemma, we have $2\sum_{\mathbf{v}\in\Upsilon}|J_{\mathbf{v}}|=4m$ and by [2, Section 3.2] also $\sum_{\mathbf{v}\in\Upsilon\backslash\Upsilon_z}k_{\mathbf{v}}=2m$, $\mathbf{\Psi}$ is a $2m\times 4m$ matrix. In the same way, we can provide a global form of (13), splitting (16) as

$$\Psi^{out}\gamma u_{out} + \Psi^{in}\gamma u_{in} = 0, \tag{17}$$

where $\Psi^{out} = \operatorname{diag}\{\Phi_{\mathbf{v}}\mathcal{F}_{out}(\mathbf{v})\}_{\mathbf{v}\in\Upsilon\backslash\Upsilon_z}$ and $\Psi^{in} = \operatorname{diag}\{\Phi_{\mathbf{v}}\mathcal{F}_{in}(\mathbf{v})\}_{\mathbf{v}\in\Upsilon\backslash\Upsilon_z}$, extended by zero columns corresponding to the incoming functions at the sinks, $\gamma u_{out} := ((u_{out}(\mathbf{v}))_{\mathbf{v}\in\Upsilon\backslash\Upsilon_z})^T$, and γu_{in} is $((u_{in}(\mathbf{v}))_{\mathbf{v}\in\Upsilon\backslash\Upsilon_z})^T$ extended by incoming values at the sinks.

Using the adopted parametrization and the formalism of Definition 2.1, we only need to distinguish between functions describing the flow from 0 to 1 and from 1 to 0. Accordingly, we group the Riemann invariants \boldsymbol{u} into parts corresponding to positive and negative eigenvalues and rename them as:

$$\mathbf{v} := \left((u_1^j)_{j \in J_1 \cup J_2}, (u_2^j)_{j \in J_2} \right) = (v_j)_{j \in J^+},$$

$$\mathbf{\varpi} := \left((u_1^j)_{j \in J_0}, (u_2^j)_{j \in J_1 \cup J_0} \right) = (\varpi_j)_{j \in J^-},$$
(18)

where J^+ and J^- are the sets of indices j with at least 1 positive eigenvalue, and at least 1 negative eigenvalue of M^j , respectively. In J^+ (respectively J^-) the indices

from J_2 (respectively J_0) appear twice so that we rearrange them in some consistent way to avoid confusion. For instance, we can take $J^+ = \{1, \ldots, m^u, m^u+1, \ldots, m^+\}$ and $J^- = \{m^++1, \ldots, m_u, m_u+1, \ldots, 2m\}$ and there are bijections between $J_1 \cup J_2$ and $\{1, \ldots, m^u\}$, J_2 and $\{m^u+1, \ldots, m^+\}$, J_0 and $\{m^++1, \ldots, m_u\}$, and $J_1 \cup J_0$ and $\{m_u+1, \ldots, 2m\}$, respectively. We emphasize that such a renumbering is largely arbitrary and different ways of doing it result in just re-labelling of the components of (1) without changing its structure.

In this way, we converted Γ into a multi digraph Γ with the same vertices Υ , in such a way that each edge of Γ was split into two arcs parametrized by $x \in [0, 1]$, where x = 0 on each arc corresponds to the same vertex in Γ and the same is valid for x = 1. Conversely, if we have a multi digraph Γ , where all edges appear in pairs and each two edges joining the same vertex are parametrized concurrently, then we can collapse Γ to a graph Γ . We note that this approach originates from [16].

Using this construction, the second order hyperbolic problem (3), (17) was transformed into first order system (1) with (17) written in the form (2). However, it is clear that (1) can be formulated with an arbitrary matrix Ξ . Thus, we arrive at the main problem considered in this paper:

how to characterize matrices Ξ that arise from Ψ so that (1) describes a network dynamics?

3. Graph realizability of port-Hamiltonians.

3.1. Connectivity at a vertex. For a graph Γ , let us consider the multi digraph Γ constructed above. The sets of vertices Υ are the same for Γ and Γ . For $\mathbf{v} \in \Upsilon$ of Γ , we can talk about incoming and outgoing arcs which are determined by $j \in J_{\mathbf{v}}$, $l_j(\mathbf{v})$ and the signs of λ^j_+ and λ^j_- , as in Definition 2.1. We denote by $J^+_{\mathbf{v}}$ and $J^-_{\mathbf{v}}$ the (ordered) sets of indices of arcs ε^j incoming and outgoing from \mathbf{v} in Γ , respectively. We note that $|J^-_{\mathbf{v}}| = k_{\mathbf{v}}$, the number of the outgoing conditions. With this notation, the matrix $\Psi_{\mathbf{v}}$ can be split into two matrices

$$\boldsymbol{\Psi}_{\mathbf{v}}^{out} = (\psi_{\mathbf{v},i}^j)_{1 \leq i \leq k_{\mathbf{v}}, j \in \boldsymbol{J}_{\mathbf{v}}^-}, \qquad \boldsymbol{\Psi}_{\mathbf{v}}^{in} = (\psi_{\mathbf{v},i}^j)_{1 \leq i \leq k_{\mathbf{v}}, j \in \boldsymbol{J}_{\mathbf{v}}^+}.$$

Since no outgoing value should be missing, we adopt the following

Assumption 1. No column or row of $\Psi_{\mathbf{v}}^{out}$ is identically zero.

These matrices provide some insight into how the arcs are connected by the flow which is an additional feature, superimposed on the geometric structure of the incoming and outgoing arcs at the vertex. In principle, these two structures do not have to be the same, that is, it may happen that the substance flowing from ε^j , $j \in J_{\mathbf{v}}^+$, is only directed to some of the outgoing arcs. An extreme case of such a situation is when both $\Psi_{\mathbf{v}}^{out}$ and $\Psi_{\mathbf{v}}^{in}$ are completely decomposable, see [9], with blocks in both matrices having the same row indices. Then, from the flow point of view, \mathbf{v} can be regarded as several nodes of the flow network, which are not linked with each other. Such cases, where the geometric structure at a vertex is inconsistent with the flow structure, may generate problems in determining the graph underlying transport problems. Thus in this paper we adopt assumptions ensuring that the map of the flow connections given by the matrices $\Psi_{\mathbf{v}}^{out}$ and $\Psi_{\mathbf{v}}^{in}$ coincides with the geometry at \mathbf{v} . We begin with the necessary definitions.

Definition 3.1. Let $\mathbf{v} \in \Upsilon_t$. We say that an arc ε^j , $j \in J_{\mathbf{v}}^+$, flow connects to ε^l , $l \in J_{\mathbf{v}}^-$, if $\psi_{\mathbf{v},i}^j \neq 0$ and $\psi_{\mathbf{v},i}^l \neq 0$ for some $1 \leq i \leq k_{\mathbf{v}}$.

Using this idea, we define a connectivity matrix $C_{\mathbf{v}} = (c_{\mathbf{v},lj})_{l \in J^-} c_{i \in J^+}$ by

$$\mathbf{c}_{\mathbf{v},lj} = \left\{ \begin{array}{ll} 1 & \text{if} & \boldsymbol{\varepsilon}^j \text{ flow connects to } \boldsymbol{\varepsilon}^l, \\ 0 & \text{otherwise.} \end{array} \right.$$

Remark 2. We observe that

- the above definition implies that for ε^j and ε^l to be flow connected, ε^j and ε^l must be incident to the same vertex;
- $C_{\mathbf{v}}$ can be interpreted as the adjacency matrix of the bipartite line digraph constructed from the incoming and outgoing arcs at \mathbf{v} , where the connections between arcs are defined by flow connections, see [9, Section 3].

For an arbitrary matrix $A = (a_{ij})_{1 \le i \le p, 1 \le j \le q}$, by $\widehat{A} = (\widehat{a}_{ij})_{1 \le i \le p, 1 \le j \le q}$ we denote the matrix with every nonzero entry of A replaced by 1.

Lemma 3.2. If \mathbf{v} is a transient vertex, then

$$\mathsf{C}_{\mathbf{v}} = \left(\widehat{\boldsymbol{\Psi}_{\mathbf{v}}^{out}}\right)^{T} \widehat{\boldsymbol{\Psi}_{\mathbf{v}}^{in}}.\tag{19}$$

Proof. Denote $\mathsf{B} = \left(\widehat{\boldsymbol{\Psi}_{\mathbf{v}}^{out}}\right)^T \widehat{\boldsymbol{\Psi}_{\mathbf{v}}^{in}}$. Then, $\mathsf{b}_{ij} = 1, i \in \boldsymbol{J}_{\mathbf{v}}^-, j \in \boldsymbol{J}_{\mathbf{v}}^+$ if and only if

$$\sum_{r=1}^{k_{\mathbf{v}}} \hat{\psi}_{\mathbf{v},r}^{i} \hat{\psi}_{\mathbf{v},r}^{j} \neq 0.$$

This occurs if and only if there is $r=1,\ldots,k_{\mathbf{v}}$ such that both $\hat{\psi}^i_{\mathbf{v},r}\neq 0$ and $\hat{\psi}^j_{\mathbf{v},r}\neq 0$, which is equivalent to $\boldsymbol{\varepsilon}^j$ flow connecting with $\boldsymbol{\varepsilon}^i$, that is, $\mathbf{c}_{\mathbf{v},ij}=1$.

Let \mathbf{v} be a source (as we do not impose boundary conditions on sinks). As above, we need to ensure that the flow from a source cannot be split into several isolated subflows. Though here we do not have inflows and outflows, we use a similar idea to that for transient vertices.

Definition 3.3. Let $\mathbf{v} \in \Upsilon_s$. We say that $\boldsymbol{\varepsilon}^i$ and $\boldsymbol{\varepsilon}^j$, $i, j \in J_{\mathbf{v}}^-$, are flow connected if there is $l \in \{1, \dots, k_{\mathbf{v}}\}$ such that $\psi_{\mathbf{v}, l}^i \neq 0$ and $\psi_{\mathbf{v}, l}^j \neq 0$.

As before, we construct a connectivity matrix $C_{\mathbf{v}} = (c_{\mathbf{v},ij})_{i,j \in J_{\mathbf{v}}}$, where

$$\mathbf{c}_{\mathbf{v},ij} = \begin{cases} 1 & \text{if } \boldsymbol{\varepsilon}^j \text{ and } \boldsymbol{\varepsilon}^i \text{ are flow connected,} \\ 0 & \text{otherwise.} \end{cases}$$
 (20)

Note that, contrary to an internal vertex, here the connectivity matrix is symmetric. We also do not stipulate that $i \neq j$ so that ε^j is always flow connected to itself and hence, by Assumption 1, each entry of the diagonal of C_v is 1. From this, we get a result similar to Lemma 3.2.

Lemma 3.4. If v is a source,

$$\mathsf{C}_{\mathbf{v}} = \left(\widehat{\boldsymbol{\Psi}_{\mathbf{v}}^{out}}\right)^{T} \widehat{\boldsymbol{\Psi}_{\mathbf{v}}^{out}}. \tag{21}$$

Proof. As before, let $\mathsf{B} = \left(\widehat{\boldsymbol{\Psi}_{\mathbf{v}}^{out}}\right)^T \widehat{\boldsymbol{\Psi}_{\mathbf{v}}^{out}}$. Then, $\mathsf{b}_{ij} = 1, i, j \in \boldsymbol{J}_{\mathbf{v}}^-$, if and only if

$$\sum_{r=1}^{k_{\mathbf{v}}} \hat{\psi}_{\mathbf{v},r}^{i} \hat{\psi}_{\mathbf{v},r}^{j} \neq 0.$$

Certainly, by Assumption 1, $b_{ii} = 1, i \in J_{\mathbf{v}}^-$. For $i \neq j$, this occurs if and only if there is $r \in \{1, \ldots, k_{\mathbf{v}}\}$ such that both $\hat{\psi}_{\mathbf{v},r}^i \neq 0$ and $\hat{\psi}_{\mathbf{v},r}^j \neq 0$ which is equivalent to ε^j and ε^i being flow connected, that is, $c_{\mathbf{v},ij} = 1$.

We adopt an assumption that the structure of flow connectivity is the same as of the geometry at the vertex. Thus, if \mathbf{v} is an internal vertex and $j \in J_{\mathbf{v}}^+$ and $i \in J_{\mathbf{v}}^-$, then ε^j flow connects to ε^i . In particular, we have

Assumption 2. For all $\mathbf{v} \in \Upsilon_t$,

$$\mathsf{C}_{\mathbf{v}} = \mathbf{1}_{\mathbf{v}} = \left(\begin{array}{cccc} 1 & 1 & \dots & 1 \\ \vdots & \vdots & \vdots & \vdots \\ 1 & 1 & \dots & 1 \end{array} \right).$$

We observe that the dimension of $C_{\mathbf{v}}$ is $|J_{\mathbf{v}}^{-}| \times |J_{\mathbf{v}}^{+}|$.

If $\mathbf{v} \in \Upsilon_s$, then we assume that the outflow from \mathbf{v} cannot be separated into independent subflows, that is, that the arcs outgoing from \mathbf{v} cannot be divided into groups such that no arc in any group is flow connected to an arc in any other. Equivalently, for each two arcs ε^i and ε^j , $i, j \in J_{\mathbf{v}}^-$, there is a sequence $j = j_0, j_1, \ldots, j_k = i$ such that ε^{j_r} and $\varepsilon^{j_{r+1}}$, $r = 0, \ldots, k-1$ are flow connected. Indeed, if such a division was possible, then it would be impossible to find such a sequence between indices j and i in different groups as some pair would have to connect arcs from these different groups. Conversely, if for some arcs ε^i and ε^j there is no such a sequence, then we can build two groups of indices containing i and j, respectively, by considering all indices for which such sequences can be found. Clearly, no arc in the first group is flow connected to any arc in the second as otherwise there would be a sequence connecting ε^j and ε^i . By Lemma 3.4, $C_{\mathbf{v}}$ can be considered as the adjacency matrix of the graph with vertices given by $\{\varepsilon^j\}_{j\in J_{\mathbf{v}}^-}$ and the edges determined by the flow connectivity (20). Moreover, $C_{\mathbf{v}}$ is symmetric, which shows that the assumption described at the beginning of this paragraph is equivalent to

Assumption 3. For all $\mathbf{v} \in \Upsilon_s, \mathsf{C}_{\mathbf{v}}$ is irreducible.

Remark 3. Assumption 3 is weaker than requiring each two arcs from $\{\varepsilon^j\}_{j\in J_{\mathbf{v}}^-}$ to be flow connected. Then we would have $\mathsf{C}_{\mathbf{v}}=\mathbf{1}_{|J_{\mathbf{v}}^-|\times|J_{\mathbf{v}}^-|}$.

Proposition 2. Let $\mathbf{v} \in \Upsilon_t$. If the system (8), that is,

$$\Psi_{\mathbf{v}}\boldsymbol{u}(\mathbf{v}) = 0, \tag{22}$$

contains a Kirchhoff's condition

$$\sum_{j \in J_{\mathbf{v}}} (\psi_{\mathbf{v},r}^j u_1^j(\mathbf{v}) + \psi_{\mathbf{v},r}^j u_2^j(\mathbf{v})) = 0, \tag{23}$$

with $\psi_{\mathbf{v},r}^j \neq 0$ for all $j \in J_{\mathbf{v}}$ and some $r \in \{1,\ldots,k_{\mathbf{v}}\}$, then Assumption 2 is satisfied.

Proof. Condition (23) ensures that each entry of the r-th row of both $\widehat{\Psi}_{\mathbf{v}}^{out}$ and $\widehat{\Psi}_{\mathbf{v}}^{in}$ is 1 and thus the product of each column of $\widehat{\Psi}_{\mathbf{v}}^{out}$ with each column of $\widehat{\Psi}_{\mathbf{v}}^{in}$ is non-zero, which yields Assumption 2.

Example 1. Consider the model of [20], analysed in the framework of our approach in [2, Example 5.12], i.e.,

$$\partial_t p_1^j + K^j \partial_x p_2^j = 0, \quad \partial_t p_2^j + L^j \partial_x p_1^j = 0, \tag{24}$$

for $t>0, 0< x<1, 0\leq j\leq m$, where $K^j>0, L^j>0$ for all j. For a given vertex \mathbf{v} , we define $(\boldsymbol{p}_1(\mathbf{v}),\boldsymbol{p}_2(\mathbf{v}))=((p_1^j(\mathbf{v}),p_2^j(\mathbf{v}))_{j\in J_{\mathbf{v}}},\,\nu^j(\mathbf{v})=-1$ if $l_j(\mathbf{v})=0$ and $\nu^j(\mathbf{v})=1$ if $l_j(\mathbf{v})=1$, and $T_{\mathbf{v}}\boldsymbol{p}_2(\mathbf{v})=(\nu^j(\mathbf{v})p_2^j(\mathbf{v}))_{j\in J_{\mathbf{v}}}$. In this case $\alpha_j=1$ for any j and thus for any vertex \mathbf{v} we need $|J_{\mathbf{v}}|$ boundary conditions. We focus on \mathbf{v} with $|E_{\mathbf{v}}|>1$. Then, we split $\mathbb{R}^{|J_{\mathbf{v}}|}$ into $X_{\mathbf{v}}$ of dimension $n_{\mathbf{v}}$ and its orthogonal complement $X_{\mathbf{v}}^\perp$ of dimension $l_{\mathbf{v}}=|J_{\mathbf{v}}|-n_{\mathbf{v}}$ and require that

$$p_1(\mathbf{v}) \in X_{\mathbf{v}}, \quad T_{\mathbf{v}}p_2(\mathbf{v}) \in X_{\mathbf{v}}^{\perp},$$

that is, denoting $I_1 = \{1, ..., n_{\mathbf{v}}\}$ and $I_2 = \{n_{\mathbf{v}} + 1, ..., |J_{\mathbf{v}}|\}$,

$$\sum_{j \in J_{\mathbf{v}}} \phi_r^j p_1^j(\mathbf{v}) = 0, \quad r \in I_2, \quad \sum_{j \in J_{\mathbf{v}}} \varphi_r^j \nu^j(\mathbf{v}) p_2^j(\mathbf{v}) = 0, \qquad r \in I_1,$$
 (25)

where $((\varphi_r^j)_{j\in J_{\mathbf{v}}})_{r\in I_1}$ is a basis in $X_{\mathbf{v}}$ and $((\phi_r^j)_{j\in J_{\mathbf{v}}})_{r\in I_2}$ is a basis in $X_{\mathbf{v}}^{\perp}$. It is clear that, in general, boundary conditions (25) do not satisfy Assumption 2. Consider \mathbf{v} such that each \mathbf{e}^j incident to \mathbf{v} is parameterised so as $l_j(\mathbf{v}) = 0$ so that each $u_1^j(0)$ is outgoing and each $u_2^j(0)$ is incoming. If we take $\phi_r^j = \varphi_r^j = \delta_{rj}$ and $L^j = K^j = 1$ for $j \in J_{\mathbf{v}}$, we obtain

$$\begin{aligned} p_1^r(0) &= u_1^r(0) + u_2^r(0) = 0, \quad r = n_{\mathbf{v}} + 1, \dots, |J_{\mathbf{v}}|, \\ p_2^r(0) &= u_1^r(0) - u_2^r(0) = 0, \quad r = 1, \dots, n_{\mathbf{v}}. \end{aligned}$$

Thus $\widehat{\Psi_{\mathbf{v}}^{out}}$ and $\widehat{\Psi_{\mathbf{v}}^{in}}$ are both the identity matrices and Assumption 2 is not satisfied. On the other hand, the Kirchhoff condition,

$$\sum_{j \in J_{\mathbf{v}}} \nu^j(\mathbf{v}) p_2^j(\mathbf{v}) = 0, \tag{26}$$

see [20, Eqn (4)], satisfies the assumption of Proposition 2, as we have

$$\begin{split} 0 &= \sum_{j \in J_{\mathbf{v}}} \nu^{j}(\mathbf{v}) p_{2}^{j}(\mathbf{v}) = \sum_{j \in J_{\mathbf{v}}} \nu^{j}(\mathbf{v}) (f_{+,2}^{j}(\mathbf{v}) u_{1}^{j}(\mathbf{v}) + f_{-,2}^{j}(\mathbf{v}) u_{2}^{j}(\mathbf{v})) \\ &= \sum_{j \in J_{\mathbf{v}}} \nu^{j}(\mathbf{v}) \sqrt{K^{j}L^{j}} (u_{1}^{j}(\mathbf{v}) - u_{2}^{j}(\mathbf{v})) \\ &= -\sum_{j \in J_{\mathbf{v}}^{0}} \sqrt{K^{j}L^{j}} u_{1}^{j}(0) - \sum_{j \in J_{\mathbf{v}}^{1}} \sqrt{K^{j}L^{j}} u_{2}^{j}(1) \\ &+ \sum_{j \in J_{1}^{1}} \sqrt{K^{j}L^{j}} u_{1}^{j}(1) + \sum_{j \in J_{1}^{0}} \sqrt{K^{j}L^{j}} u_{2}^{j}(0), \end{split}$$

where we used [2, Eqn 5.2]. Hence, by Proposition 2, Assumption 2 is satisfied.

Example 2. Let us consider the linearized Saint-Venant system,

$$\partial_t p_1^j = -V^j \partial_x p_1^j - H^j \partial_x p_2^j, \quad \partial_t p_2^j = -g \partial_x p_1^j - V^j \partial_x p_2^j, \tag{27}$$

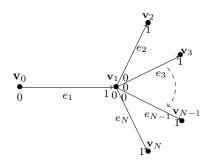


FIGURE 1. Starlike network of channels

see [2, Example 1.2], assuming that on each edge we have $\lambda_{\pm}^{j} = V^{j} \pm \sqrt{gH^{j}} > 0$. Then, we have

$$\begin{pmatrix} p_1^j \\ p_2^j \end{pmatrix} = \begin{pmatrix} f_{+,1}^j u_1^j + f_{-,1}^j u_2^j \\ f_{+,2}^j u_1^j + f_{-,2}^j u_2^j \end{pmatrix} = \begin{pmatrix} H^j u_1^j + H^j u_2^j \\ \sqrt{gH^j} u_1^j - \sqrt{gH^j} u_2^j \end{pmatrix}.$$
 (28)

We use the flow structure of [11, Example 5.1], shown in Fig. 1, and focus on \mathbf{v}_1 , where we need 2N-2 boundary conditions which were given as

$$p_1^j(0) = p_1^1(1), \quad p_2^j(0) = p_2^1(1), \qquad j = 2, \dots, N.$$

In terms of the Riemann invariants, they can be written as

$$\begin{pmatrix} H^2 & H^2 & 0 & 0 & \dots & 0 & 0 \\ \sqrt{gH^2} & -\sqrt{gH^2} & 0 & 0 & \dots & 0 & 0 \\ \vdots & \vdots & \vdots & \vdots & \vdots & \ddots & \vdots & \vdots \\ 0 & 0 & 0 & 0 & \dots & H^N & H^N \\ 0 & 0 & 0 & 0 & \dots & \sqrt{gH^N} & -\sqrt{gH^N} \end{pmatrix} \begin{pmatrix} u_1^2(0) \\ u_2^2(0) \\ \vdots \\ u_1^N(0) \\ u_2^N(0) \end{pmatrix}$$

$$= \begin{pmatrix} H^1 & H^1 \\ \sqrt{gH^1} & -\sqrt{gH^1} \\ \vdots \\ H^1 & H^1 \\ \sqrt{gH^1} & -\sqrt{gH^1} \end{pmatrix} \begin{pmatrix} u_1^1(1) \\ u_2^1(1) \end{pmatrix}$$

and it is clear that Assumption 2 is satisfied.

3.2. **Graph reconstruction.** For a matrix $A = (a_{ij})_{1 \leq i \leq n, 1 \leq j \leq m}$, let us denote by $\mathbf{a}_{j}^{c}, 1 \leq j \leq m$, the columns of A and by $\mathbf{a}_{i}^{r}, 1 \leq i \leq n$, its rows. Then, we often write

$$A = (\boldsymbol{a}_{j}^{c})_{1 \le j \le m} = (\boldsymbol{a}_{i}^{r})_{1 \le i \le n}, \tag{29}$$

that is, we represent the matrix as a row vector of its columns or a column vector of its rows. In particular, we write

$$\Xi_{out} = (\xi_{ij}^{out})_{1 \le i \le 2m, 1 \le j \le 2m} = (\boldsymbol{\xi}_{j}^{out,c})_{1 \le j \le 2m} = (\boldsymbol{\xi}_{i}^{out,r})_{1 \le i \le 2m},$$

$$\Xi_{in} = (\xi_{ij}^{in})_{1 \le i \le 2m, 1 \le j \le 2m} = (\boldsymbol{\xi}_{j}^{in,c})_{1 \le j \le 2m} = (\boldsymbol{\xi}_{i}^{in,r})_{1 \le i \le 2m}.$$

For any vector $\boldsymbol{\mu} = (\mu_1, \dots, \mu_k)$, we define supp $\boldsymbol{\mu} = \{j \in \{1, \dots, k\}; \ \mu_j \neq 0\}$.

Definition 3.5. We say that the problem (1) is graph realizable if there is a graph $\Gamma = \{\{\mathbf{v}_i\}_{1 \leq i \leq r}, \{e_k\}_{1 \leq k \leq m}\}$ and a grouping of the column indices of Ξ into pairs $(j'_k, j''_k)_{1 \leq k \leq m}$ such that (1a) describes a flow along the edges e_k of Γ , which satisfies generalized Kirchhoff's condition at each vertex of Γ . In other words, (1) is graph realizable if there is a graph Γ and a matrix Ψ such that (1a), (1c) can be written, after possibly permutating rows and columns of Ξ , as (5), (17).

Before we formulate the main theorem, we need to introduce some notation. Let us recall that we consider the boundary system (2), i.e.,

$$\Xi_{out}((v_j(0,t))_{j\in J^+},(\varpi_j(1,t))_{j\in J^-}) = -\Xi_{in}((v_j(1,t))_{j\in J^+},(\varpi_j(0,t))_{j\in J^-}).$$

Let us emphasize that in this notation, the column indices on the left and right hand side correspond to the values of the same function. To shorten notation, let us renumber them as $1 \leq j \leq 2m$. As noted in Introduction, appropriate pairs of the columns would determine the edges of the graph Γ that we try to reconstruct, hence the first step is to identify the possible vertices of Γ . For this, first, we will try to construct a multi digraph Γ on which (2) can be written in the form (17) for (v, ϖ) . Roughly speaking, this corresponds to Ξ_{out} and Ξ_{in} being composed (up to permutations) of non-communicating blocks corresponding to the vertices. Here, each j should correspond to an arc ε^j and the column j on the left hand side corresponds to the outflow along ε^j from a unique vertex, while the column j on the right hand side corresponds to the inflow along ε^j to a unique vertex. The vertices of Γ should be then determined by a suitable partition of the rows of Ξ_{out} (and of Ξ_{in}).

In the second step we will determine additional assumptions that allow Γ to be collapsed into a graph Γ on which (2) can be written in the form (17).

Since we do not want (2) to be under- or over-determined, we adopt

Assumption 4. For all $1 \le j \le 2m$,

$$\boldsymbol{\xi}_{j}^{out,c} \neq 0$$
 and $\boldsymbol{\xi}_{j}^{out,r} \neq 0$.

Our strategy is to treat Ξ_{out} and Ξ_{in} as the outgoing and incoming incidence matrices of a multi digraph with vertices 'smeared' over subnetworks of flow connections. Thus we have

Assumption 5. The matrix

$$\mathsf{A} := \left(\widehat{\mathbf{\Xi}_{out}}\right)^T\widehat{\mathbf{\Xi}_{in}}$$

is the adjacency matrix of the line graph of a multi digraph.

For A, let V_j^{out} and V_i^{in} be groups of row and column indices, respectively, potentially outgoing from (respectively incoming to) a vertex, see Appendix A. We introduce

$$I := \{i \in \{1, \dots, 2m\}; \; \boldsymbol{\xi}_i^{in,r} = 0\}$$

and adopt

Assumption 6. For all $i \in I$ there exists $j \in \{1, ..., M'\}$ such that

$$supp \, \boldsymbol{\xi}_i^{out,r} \subset V_j^{out}.$$

In the next proposition we shall show that V_j^{out} and V_i^{in} determine a partition of the row indices into sets that can be used to define vertices. The idea is that if supports of columns of Ξ_{out} or Ξ_{in} overlap, the arcs determined by these columns must be incident to the same vertex.

Proposition 3. If Assumptions 4, 5 and 6 are satisfied, then the sets

$$\{\{\mathcal{V}_i\}_{1\leq i\leq n}, \mathcal{V}_S\},\tag{30}$$

where

$$V_S = \{i \in \{1, \dots, 2m\}; \text{ supp } \boldsymbol{\xi}_i^{out, r} \subset V_{M'}^{out}\},$$
 (31)

$$V_i = \bigcup_{s \in V_i^{out}} \text{supp } \boldsymbol{\xi}_s^{out,c}, \ 1 \le i \le n, \tag{32}$$

form a partition of the row indices of both Ξ_{out} and Ξ_{in} such that if for any j, supp $\boldsymbol{\xi}_{j}^{out,c} \cap \mathcal{V}_{i} \neq \emptyset$ for some $i=1,\ldots,n,S$, then supp $\boldsymbol{\xi}_{j}^{out,c} \subset \mathcal{V}_{i}$, and if for any k, supp $\boldsymbol{\xi}_{k}^{in,c} \cap \mathcal{V}_{l} \neq \emptyset$ for some $l=1,\ldots,n,S$, then supp $\boldsymbol{\xi}_{k}^{in,c} \subset \mathcal{V}_{l}$.

Since the proof is quite long, we first present its outline.

Step 1. Reconstruct a multi digraph Γ from the adjacency matrix of its line graph.

Step 2. Identify the rows of Ξ_{out} which are zero in Ξ_{in} and which correspond to sources and associate them with vertices.

Step 3. Associate other rows of Ξ_{out} which are zero in Ξ_{out} with appropriate vertices.

Step 4. Associate remaining rows with vertices and construct a possible partition of the row indices.

Step 5. Check that the constructed partition has the required properties.

Proof. Step 1. By Assumption 5, A is the adjacency matrix of $L(\Gamma)$ for some multi digraph Γ . As explained in Appendix A, we can reconstruct Γ with the transient vertices defined in a unique way and admissible sources and sinks. Let us fix such a construction. Then, we have the sets $\{V_j^{in}\}_{1 \leq j \leq n}$ and $\{V_i^{out}\}_{1 \leq i \leq n}$ of incoming and outgoing arcs determining any transient vertex. Further, we have (possibly) the sets $V_{N'}^{in}$ and $V_{M'}^{out}$ that group the arcs incoming to sink(s) and outgoing from source(s), respectively. Since A represents all arcs, the same decomposition is valid for Ξ_{out} and Ξ_{in} , that is, we have subdivisions $\{V_i^{out}\}_{1 \leq i \leq M'}$ and $\{V_j^{in}\}_{1 \leq j \leq N'}$ of the columns of Ξ_{out} and Ξ_{in} , respectively, and hence the correspondence of the columns with the vertices. Thus, we have to show that (30) is a partition of the rows of Ξ_{out} and Ξ_{in} satisfying the conditions of the proposition.

Let us recall that the entry (i, j) of A is defined by

$$\mathsf{a}_{ij} = \widehat{oldsymbol{\xi}_i^{out,c} \cdot \widehat{oldsymbol{\xi}_j^{in,c}}}$$

and if a row k of A is zero, that is, it represents a source, then there is a zero row in Ξ_{in} . Indeed, since, by Assumption 4, supp $\boldsymbol{\xi}_k^{out,c} \neq \emptyset$, there is a nonzero entry, say, $\boldsymbol{\xi}_{lk}^{out}$ and thus we must have $\boldsymbol{\xi}_{lj}^{in} = 0$ for any j. So, to every zero row in A, there corresponds a zero row in Ξ_{in} . However, there may be other zero rows in Ξ_{in} .

Step 2. To determine the rows in Ξ_{out} , corresponding to sources, we consider Assumption 6. First, we note that any j of that assumption, if it exists, is determined in a unique way as the sets V_j^{out} are not overlapping. Next, we observe that if $\sup \boldsymbol{\xi}_i^{out,r} \subset V_j^{out}$ and $\sup \boldsymbol{\xi}_i^{out,r} \cap \sup \boldsymbol{\xi}_k^{out,r} \neq \emptyset$, then $\sup \boldsymbol{\xi}_k^{out,r} \subset V_j^{out}$.

Indeed, if supp $\boldsymbol{\xi}_k^{out,r} \subset V_p^{out}$ and $l \in \text{supp } \boldsymbol{\xi}_i^{out,r} \cap \text{supp } \boldsymbol{\xi}_k^{out,r}$, then $l \in V_j^{out} \cap V_p^{out}$ which implies $V_j^{out} = V_p^{out}$. Thus we can define the set

$$V_S = \{i \in \{1, \dots, 2m\}; \text{ supp } \boldsymbol{\xi}_i^{out, r} \subset V_{M'}^{out}\}.$$

For any $i \in \mathcal{V}_S$ and $q \in \operatorname{supp} \boldsymbol{\xi}_i^{out,r}$, we have $\operatorname{supp} \boldsymbol{\xi}_q^{out,c} \subset I$, as otherwise there would be a nonzero product $\boldsymbol{\xi}_q^{out,c} \cdot \boldsymbol{\xi}_s^{in,c}$ for some s as $\boldsymbol{\xi}_t^{in,r} \neq 0$ for each $t \notin I$. Then, let there be k such that $\operatorname{supp} \boldsymbol{\xi}_p^{out,c} \cap \operatorname{supp} \boldsymbol{\xi}_j^{out,c} \ni k$ for some $j \in V_{M'}^{out}$. This means, by Assumption 6, that $\operatorname{supp} \boldsymbol{\xi}_s^{out,r} \subset V_{M'}^{out}$ and hence $p \in V_{M'}^{out}$. Consider any nonzero element of $\boldsymbol{\xi}_p^{out,c}$, say, $\boldsymbol{\xi}_{lp}^{out} \neq 0$. By the above argument, $l \in I$. If $\operatorname{supp} \boldsymbol{\xi}_l^{out,r} \subset V_{M'}^{out}$, then $l \in \mathcal{V}_S$. If not, $\operatorname{supp} \boldsymbol{\xi}_l^{out,r} \cap V_j^{out} \neq \emptyset$ for some $j \neq M'$ which contradicts Assumption 6. Thus, \mathcal{V}_S satisfies the first part of the statement. The second part is void as there is no $\boldsymbol{\xi}_j^{in,c}$ with $\operatorname{supp} \boldsymbol{\xi}_j^{in,c} \cap \mathcal{V}_S \neq \emptyset$. Therefore, all indices $i \in \mathcal{V}_S$, that is, such that $\operatorname{supp} \boldsymbol{\xi}_i^{out,r} \subset V_{M'}^{out}$, determine a source as there is no connection to any inflow.

Step 3. Now, consider the indices $i \in I \setminus V_S$. Then, again by Assumption 6, for any $i \in I \setminus V_S$ there is a unique $j \neq M'$ such that supp $\boldsymbol{\xi}_i^{out,r} \subset V_j^{out}$, that is, such an i belongs to the vertex determined by V_j^{out} . This determines a partition of I corresponding to the vertices (recall that there are no zero rows in $\boldsymbol{\Xi}_{out}$ and so each row must belong to a vertex).

Step 4. Next, we associate the remaining rows in Ξ_{out} and Ξ_{in} with the vertices. Consider V_i^{out} and V_j^{in} for some $1 \leq i \leq n$ and j defined by (A.2). The nonzero entries \mathbf{a}_{pq} of A, where $p \in V_i^{out}$ and $q \in V_j^{in}$, occur whenever supp $\boldsymbol{\xi}_p^{out,c} \cap \sup \boldsymbol{\xi}_q^{in,c} \neq \emptyset$. Hence, the rows with indices $k \in \sup \boldsymbol{\xi}_p^{out,c} \cap \sup \boldsymbol{\xi}_p^{in,c}$ must belong to a vertex through which the incoming arc $\boldsymbol{\varepsilon}^q$ communicates with the outgoing arc $\boldsymbol{\varepsilon}^p$. Since all nonzero entries in supp $\boldsymbol{\xi}_p^{out,c}$ and supp $\boldsymbol{\xi}_q^{in,c}$, respectively, reflect nonzero outflow along $\boldsymbol{\varepsilon}^p$, and inflow along $\boldsymbol{\varepsilon}^q$, respectively, supp $\boldsymbol{\xi}_p^{out,c}$ and supp $\boldsymbol{\xi}_q^{in,c}$ must belong to the same vertex. Since the same is true for any indices from V_i^{out} and V_j^{in} , plausible partitions of row indices of $\boldsymbol{\Xi}_{out}$ and $\boldsymbol{\Xi}_{in}$ defining vertices are

$$V_i^{out} = \bigcup_{s \in V_i^{out}} \operatorname{supp} \boldsymbol{\xi}_s^{out,c}, \qquad V_j^{in} = \bigcup_{q \in V_j^{in}} \operatorname{supp} \boldsymbol{\xi}_q^{in,c}.$$

We first observe that if V_i^{out} and V_j^{in} determine the same transient vertex, then

$$V_i^{out} \setminus \{s \in V_i^{out}; \; \boldsymbol{\xi}_s^{in,r} = 0\} = V_j^{in}. \tag{33}$$

Indeed, let $p \in \mathcal{V}_i^{out} \setminus \{s \in \mathcal{V}_i^{out}; \boldsymbol{\xi}_s^{in,r} = 0\}$. Then, there is $s \in V_i^{out}$ such that $p \in \text{supp } \boldsymbol{\xi}_s^{out,c}$. Since $p \notin \{s \in \mathcal{V}_i^{out}; \boldsymbol{\xi}_s^{in,r} = 0\}$, there is q such that $\boldsymbol{\xi}_{pq}^{in} \neq 0$ and thus $\widehat{\boldsymbol{\xi}_s^{out,c}} \cdot \widehat{\boldsymbol{\xi}_q^{in,c}} \neq 0$. Hence, $q \in V_j^{in}$ and consequently $p \in \mathcal{V}_j^{in}$. The converse can be proved in the same way by using Assumption 4 since if $p \in \mathcal{V}_j^{in}$ then, by construction, p must belong to a support of some $\boldsymbol{\xi}_q^{in,c}$ and thus cannot be in $\{s \in \mathcal{V}_i^{out}; \boldsymbol{\xi}_s^{in,r} = 0\}$. As we see, if \mathcal{V}_i^{out} contains rows $\boldsymbol{\xi}_k^{out,r}$ with $k \in I \setminus \mathcal{V}_S$, then these rows satisfy supp $\boldsymbol{\xi}_k^{out,r} \subset V_i^{out}$. If we add the indices of such rows to \mathcal{V}_j^{in} with V_j^{in} determining the same vertex as V_i^{out} , then such an extended V_j^{in} will be

equal to V_i^{out} and thus we use can use (30) to denote the partition of $\{1, \ldots, 2m\}$ into $V_1^{out}, \ldots, V_n^{out}, V_S$.

Step 5. We easily check that this partition satisfies the conditions of the proposition. We have already checked this for V_S . So, let $\sup \boldsymbol{\xi}_q^{out,c} \cap V_i^{out} \neq \emptyset$ for some $1 \leq i \leq n$, then there is $s \in V_i^{out}$ such that $k \in \sup \boldsymbol{\xi}_q^{out,c} \cap \sup \boldsymbol{\xi}_s^{out,c}$. Clearly, $k \notin V_S$ by the construction of V_i^{out} . If $k \in I \setminus V_S$, then $q \in V_i^{out}$ by Assumption 6 and hence $\sup \boldsymbol{\xi}_q^{out,c} \subset V_i^{out}$. If $k \notin I$, then $\widehat{\boldsymbol{\xi}_s^{out,c}} \cdot \widehat{\boldsymbol{\xi}_p^{in,c}} \neq 0$ for some p but then also $\widehat{\boldsymbol{\xi}_p^{in,c}} \cdot \widehat{\boldsymbol{\xi}_q^{out,c}} \neq 0$ and hence $p \in V_j^{in}$, yielding $q \in V_i^{out}$ and consequently $\sup \boldsymbol{\xi}_q^{out,c} \subset V_i^{out}$. Similarly, if $\sup \boldsymbol{\xi}_p^{in,c} \cap V_i^{out} \neq \emptyset$, then there is $k \in \sup \boldsymbol{\xi}_p^{in,c} \cap \sup \boldsymbol{\xi}_q^{out,c}$ for some $q \in V_i^{out}$. But then, immediately from the definition, $\sup \boldsymbol{\xi}_p^{in,c} \subset V_i^{in} \subset V_i^{out}$ by (33).

We note that (30) does not contain rows corresponding to sinks and they must be added following the rules described in Appendix A. With such an extension, we consider the multi digraph Γ , determined by

$$\{\{V_i\}_{1 \le i \le n}, V_S, V_Z\}, \quad \{\{V_i^{out}\}_{1 \le i \le n}, V_{M'}^{out}, \emptyset\}, \quad \{\{V_{i}^{in}\}_{1 \le i \le n}, \emptyset, V_{N'}^{in}\}, \quad (34)$$

where the association $i \mapsto j_i$ is defined in (A.2). By construction, if we take the triple $\mathcal{V}_i, V_i^{out}, V_{j_i}^{in}, 1 \leq i \leq n$, it determines a transient vertex, the outgoing arcs given by the indices of columns in Ξ_{out} and the incoming arcs given by the indices of columns in Ξ_{in} . Similarly, the pair $\mathcal{V}_S, V_{M'}^{out}$ determines the sources and all outgoing arcs, while the set of incoming arcs is empty. Thus, if we denote by Ξ_{out}^i and Ξ_{in}^i the submatrices of Ξ_{out} and Ξ_{in} consisting of the rows with indices in \mathcal{V}_i and columns in V_i^{out} and $V_{j_i}^{in}$, respectively, with an obvious modification for \mathcal{V}_S , then (2) decouples into n (or n+1) independent systems

$$\Xi_{out}^{i}((v_{j}(0,t))_{j\in J^{+}\cap V_{i}^{out}},(\varpi_{j}(1,t))_{j\in J^{-}\cap V_{i}^{out}})
= -\Xi_{in}^{i}((v_{j}(1,t))_{j\in J^{+}\cap V_{ji}^{in}},(\varpi_{j}(0,t))_{j\in J^{-}\cap V_{ji}^{in}}), \quad 1 \leq i \leq n,$$

$$\Xi_{out}^{S}((v_{j}(0,t))_{j\in J^{+}\cap V_{M'}^{out}},(\varpi_{j}(1,t))_{j\in J^{-}\cap V_{M'}^{out}}) = 0.$$
(35)

This system can be seen as a Kirchhoff system on the multi digraph Γ but we need to collapse Γ to a graph Γ on which (35) can be written as (17). We observe that the question naturally splits into two problems – one is about collapsing the graph, while the other is about grouping the components of (v, ϖ) into pairs compatible with the parametrization of Γ .

Let A be the adjacency matrix of $L(\Gamma)$, with Assumptions 4 and 6 satisfied. As in Appendix A, we can construct outgoing and incoming incidence matrices A^+ and A^- but these are uniquely determined only if there are no sources and sinks. However, we have an additional piece of information about sources.

If we grouped all sources into one node, as before Proposition 5, then, by Lemma 3.4, the flow connectivity in this source would be given by

$$\mathsf{C}_{\mathbf{v}} := \widehat{\left(\widehat{\Xi_{out}^S}\right)^T}\widehat{\Xi_{out}^S}.$$

However, such a matrix would not necessarily satisfy Assumption 3. Thus, we separate the arcs into non-communicating groups, each determining a source satisfying Assumption 3. For this, by simultaneous permutations of rows and columns, $C_{\mathbf{v}}$

can be written as

$$\mathbf{\Xi}^S = \operatorname{diag}\{\mathbf{\Xi}_i^S\}_{1 < i < k},\tag{36}$$

where k may equal 1. Since the simultaneous permutation of rows and columns is given as $P\mathsf{C}_\mathbf{v}P^T$, where P is a suitable permutation matrix, [18, p. 140], we see that $\mathbf{\Xi}^S$ is a symmetric matrix, along with $\mathsf{C}_\mathbf{v}$. By [12, Sections III § 1 and III § 4], $\mathbf{\Xi}^S$ is irreducible if and only if it cannot be transformed by simultaneous row and column permutations to the form (36) with k>1 (since $\mathbf{\Xi}^S$ is symmetric, all off-diagonal blocks must be zero). Then, $\mathbf{\Xi}^S$ can be reduced to the canonical form, [12, Section III, Eq. (68)], in which each $\mathbf{\Xi}^S_i$ is irreducible. If (36) is in the canonical form, then we say that $\mathbf{\Xi}^S$ allows for k sources, each satisfying Assumption 3. The indices of the columns contributing to the blocks define the k non-communicating sources $\mathcal{V}_{S_1}, \ldots, \mathcal{V}_{S_k}$ in $\mathbf{\Gamma}$, which we denote $V_{S_1}^{out}, \ldots, V_{S_k}^{out}, V_{M'}^{out} = V_{S_1}^{out} \cup \ldots \cup V_{S_k}^{out}$. Finally, define $\boldsymbol{\xi}^{out,r} = (\boldsymbol{\xi}_{S_ij}^{out,r})_{1 \leq i \leq k, 1 \leq j \leq 2m}$ by

$$\xi_{S_ij}^{out,r} = \left\{ \begin{array}{ll} 1 & \text{if} & j \in V_{S_i}^{out}, \\ 0 & \text{otherwise.} \end{array} \right.$$

For the sinks, it is simpler as there is no constraining information from (2). We have columns with indices in $V_{N'}^{in}$ corresponding to sinks. These are zero columns in Ξ_{in} but the columns with these indices in Ξ_{out} have nonempty supports and thus we can determine from which vertices they are outgoing. Let us denote

$$V_{\mathcal{V}_i}^{in} = \{ j \in V_{N'}^{in}; \text{ supp } \boldsymbol{\xi}_j^{out,c} \cap \mathcal{V}_i \neq \emptyset \}, \quad i = 1, \dots, n, S_1, \dots, S_k.$$
 (37)

For each i we consider a partition

$$V_{\mathcal{V}_{i}}^{in} = V_{i,1}^{in} \cup \ldots \cup V_{i,l_{i}}^{in}, \quad i = 1, \ldots, n, S_{1}, \ldots, S_{k},$$
(38)

where $l_i \leq |V_{l_i}^{in}|$, into non-overlapping sets $V_{i,l}^{in}$, $1 \leq l \leq l_i$. Then, we define sinks $V_{i,l}$ as the heads of the arcs with indices from $V_{i,l}^{in}$; we have $n_z = l_1 + \dots + l_{S_k}$ sinks. Then, as above, define $\boldsymbol{\xi}^{in,r} = (\xi_{\{i,l\},q}^{in,r})_{i \in \{1,\dots,S_k\},l \in \{1,\dots,l_i\},q \in \{1,\dots,2m\}}$ by

$$\xi_{\{i,l\},q}^{in,r} = \left\{ \begin{array}{ll} 1 & \text{if} & q \in V_{i,l}^{in}, \\ 0 & \text{otherwise.} \end{array} \right.$$

Remark 4. We expect $|V_{i}^{in}|, i = 1, ..., n, S_1, ..., S_k$, to be even numbers and (38) to represent a partition of V_{i}^{in} into pairs so that $l_i = |V_{i}^{in}|/2$.

Then, as in Remark 5, the incoming and outgoing incidence matrices are

$$A^{+} = \begin{pmatrix} \mathsf{A}^{+} \\ \mathbf{0} \\ \boldsymbol{\xi}^{in,r} \end{pmatrix}, \qquad A^{-} = \begin{pmatrix} \mathsf{A}^{-} \\ \boldsymbol{\xi}^{out,r} \\ \mathbf{0} \end{pmatrix}$$

which, by a suitable permutation of columns moving the sources and the sinks to the last positions, can be written as

$$\begin{pmatrix}
A_T^+ & A_S^+ & 0 & 0 \\
\hline
0 & 0 & 0 & 0 \\
\hline
0 & 0 & Z_S & Z
\end{pmatrix} \text{ and } \begin{pmatrix}
A_T^- & 0 & 0 & A_Z^- \\
\hline
0 & S & S_Z & 0 \\
\hline
0 & 0 & 0 & 0
\end{pmatrix},$$
(39)

respectively. Both matrices have 2m columns and $n := n + k + n_z$ rows. Hence, as shown in Remark 5, the adjacency matrix of the full multi digraph Γ is given by

$$A(\mathbf{\Gamma}) = (a_{ij})_{1 \le i, j \le n} = A^{+} (A^{-})^{T} = \begin{pmatrix} A_{T}^{+} (A_{T}^{-})^{T} & A_{S}^{+} S^{T} & 0\\ 0 & 0 & 0\\ \hline Z(A_{Z}^{-})^{T} & Z_{S}(S_{Z})^{T} & 0 \end{pmatrix}, \quad (40)$$

where the dimensions of the blocks in the first row are, respectively, $n \times n$, $n \times k$ and $n \times n_z$, in the second row, $k \times n$, $k \times k$ and $k \times n_z$ and in the last one, $n_z \times n$, $n_z \times k$ and $n_z \times n_z$. Thus, if a_{ij} is in the block $(p,q), 1 \le p, q \le 3$, then a_{ji} will be in the block (q,p).

Consider a nonzero pair (a_{ij}, a_{ji}) of entries of $A(\Gamma)$. If, say, $a_{ij} = h$, then it means that the *i*-th row of A^+ and *j*-th row of A^- have entry 1 in the same *h* columns, that is, there are exactly *h* arcs coming from \mathbf{v}_j to \mathbf{v}_i . Similarly, if $a_{ji} = e$, then there are exactly *e* arcs coming from \mathbf{v}_i to \mathbf{v}_j . Conversely, if there are *h* arcs from \mathbf{v}_j to \mathbf{v}_i and *e* arcs from \mathbf{v}_i to \mathbf{v}_j , then $(a_{ij}, a_{ji}) = (h, e)$. In particular, h + e = 2 if and only if there are two arcs between \mathbf{v}_j and \mathbf{v}_i running either concurrently or countercurrently. Since the columns of A^+ and A^- are indexed in the same way as that of Ξ_{out} and Ξ_{in} , the pair (a_{ij}, a_{ji}) determines the rows $\mathbf{a}_i^{+,r}$ and $\mathbf{a}_j^{+,r}$ of A^+ and thus the indices

$$(a_{ij} \mapsto \{k_1^{ij}, \dots, k_h^{ij}\}, a_{ji} \mapsto \{k_1^{ji}, \dots, k_e^{ji}\})$$

$$= (a_{ij} \mapsto \operatorname{supp} \mathbf{a}_i^{+,r} \cap \operatorname{supp} \mathbf{a}_i^{-,r}, a_{ji} \mapsto \operatorname{supp} \mathbf{a}_i^{+,r} \cap \operatorname{supp} \mathbf{a}_i^{-,r})$$

$$(41)$$

of columns of Ξ_{out} (and of Ξ_{in}). Finally, we are ready to formulate the main result of this paper.

Theorem 3.6. System (2) is graph realizable with generalized Kirchhoff's conditions satisfying Assumptions 1 and 2 for $\mathbf{v} \in \Upsilon_t$ and Assumption 3 for $\mathbf{v} \in \Upsilon_s$ if and only if, in addition to Assumptions 4, 5 and 6, there is a partition (38) such that $A(\Gamma)$ defined by (40) satisfies

1. for any $1 \le i, j \le n$, $a_{ii} = 0$ and (a_{ij}, a_{ji}) is in one of the following form:

$$(2,0), (1,1), (0,2) or (0,0);$$
 (42)

2. if (a_{ij}, a_{ji}) determines the indices k and l according to (41), then

$$if (a_{ij}, a_{ji}) = (2, 0) \text{ or } (0, 2), \text{ then } k, l \in J^+ \text{ or } k, l \in J^-$$

 $if (a_{ij}, a_{ji}) = (1, 1), \text{ then } k \in J^+ \text{ and } l \in J^-$
 $or k \in J^- \text{ and } l \in J^+.$

$$(43)$$

Proof. Necessity. Let us consider the Kirchhoff system (17). By construction, both matrices Ψ^{out} and Ψ^{in} are in block diagonal form with equal row dimensions of the blocks. We consider the problem already transformed to Γ . We note that each arc's index must appear twice in Ψ – once in Ψ^{out} and once in Ψ^{in} (if there are sinks, the indices of incoming arcs will correspond to the zero columns). Further, whenever column indices k and l appear in the blocks of Ψ^{out} and Ψ^{in} , respectively, then ε^l is incoming to, while ε^k is outgoing from the same vertex (and not any other). Thus, by Assumption 2, the matrix

$$\tilde{A} = (\tilde{a}_{ij})_{1 \le i, j \le 2m} = (\widehat{\boldsymbol{\Psi}^{out}})^T \widehat{\boldsymbol{\Psi}^{in}}$$

is block diagonal with blocks of the form $C_{\mathbf{v}} = \mathbf{1}_{\mathbf{v}}$, except for zero rows corresponding to the sources and zero columns corresponding to the sinks. However, in general, the column indices in Ψ^{out} and Ψ^{in} do not correspond to the indices of the arcs they represent. Precisely, $\tilde{a}_{ij} = 1$ if and only if there is a vertex for which the arc $\varepsilon^{j'}$ is incoming and $\varepsilon^{i'}$ is outgoing, where j' and i' are the indices of the arcs that correspond to the columns j and i of Ψ^{in} and Ψ^{out} , respectively. To address this,

we construct Ξ_{out} and Ξ_{in} as

$$\mathbf{\Xi}_{out} = \mathbf{\Psi}^{out} P, \qquad \mathbf{\Xi}_{in} = \mathbf{\Psi}^{in} Q,$$

where P and Q are permutation matrices, so that in both matrices the column indices $1, \ldots, 2m$ correspond to $\varepsilon^1, \ldots, \varepsilon^{2m}$. Hence

$$A = (a_{ij})_{1 \le i, j \le 2m} := (\widehat{\mathbf{\Xi}_{out}})^T \widehat{\mathbf{\Xi}_{in}} = (\widehat{\mathbf{\Psi}^{out}} P)^T \widehat{\mathbf{\Psi}^{in}} Q = P^T \tilde{A} Q$$

is a matrix where the indices $1, \ldots, 2m$ of both the columns and the rows correspond to $\varepsilon^1, \ldots, \varepsilon^{2m}$. Since Γ did not have loops, it is clear that $a_{ii} = 0$ for all i = 1 $1, \ldots, 2m$. It is also clear that any two columns (or rows) of \tilde{A} are either equal or orthogonal and this property is preserved by permutations of columns and of rows. Hence, by Proposition 4, A is the adjacency matrix of a line digraph and hence Assumption 5 is satisfied. Since the arcs' connections given by A and \hat{A} are the same, we see that A is equal to the adjacency matrix of the line graph of Γ . Therefore, the transient vertices determined by A are the same as in Γ (and hence in Γ). On the other hand, as we know, A does not determine the structure of sources and sinks in Γ . The fact that Assumption 4 is satisfied is a consequence of Assumption 1. For Assumption 6, we recall, see Appendix A, that the sets V_i^{out} group together the indices representing arcs $\boldsymbol{\varepsilon}^k$ outgoing from a single vertex, thus they correspond to the blocks $\boldsymbol{\Psi}^{out}_{v}$ in the matrix $\boldsymbol{\Psi}^{out}$ and therefore Assumption 6 is satisfied, even for any i. Next, since Γ has been constructed from Γ , the structure of the blocks in Ψ^{out} corresponding to sources ensures that, after permutations, their entries will coincide with Ξ_{out}^{S} and thus (36) will hold with the blocks in (36) exactly corresponding to the sources in Γ , on account of Assumption 3. Similarly, in Γ the sinks are determined and thus we have groupings of pairs of the arcs (a partition of the set of indices corresponding to arcs incoming to sinks) coming from transient vertices or sources to sinks and thus the constructions (39) and (40) are completely determined. Then, we observe that whenever we have a source \mathbf{v} , then the arcs outgoing from \mathbf{v} must be coming in pairs with a single pair coming from \mathbf{v} to any other possible vertex, meaning that the respective entry in $A(\Gamma)$ must be either (2,0) or (0,2). Similar argument holds for the sinks. Since the problem comes from a graph, by construction, the orientation of the flows is consistent with the parametrization.

Sufficiency. Given (2), we have flows $((v_j)_{j\in J^+}, (\varpi_j)_{j\in J^-})$ defined on (0,1). Assumptions 4, 5 and 6 ensure, by Proposition 3, the existence of a multi digraph Γ on which (2) can be localized to decoupled systems at vertices and written as (35). Precisely speaking, Assumption 5 associates the indices of incoming components of the solution at a vertex with incoming arcs and similarly for the indices of the outgoing components. Therefore, if an arc ε^p runs from \mathbf{v}_j to \mathbf{v}_i , then the flow occurs from \mathbf{v}_j to \mathbf{v}_i , that is, if $p \in J^+$, then the flow on ε^p is given by v_p with $v_p(0)$ at \mathbf{v}_j and $v_p(1)$ at \mathbf{v}_i and analogous statement holds for $p \in J^-$. In other words, the index p of the arc ε^p running from \mathbf{v}_j to \mathbf{v}_i determines the orientation of the parametrization: $0 \mapsto \mathbf{v}_j$ and $1 \mapsto \mathbf{v}_i$ if $p \in J^+$ and $0 \mapsto \mathbf{v}_i$ and $1 \mapsto \mathbf{v}_j$ if $p \in J^-$.

Now, (42) ensures that there are no loops at vertices and that between any two vertices there are either two arcs or none. If a_{ij} is an entry in $A_S^+S^T$, $Z(A_Z^-)^T$ or $Z_S(S_Z)^T$, then $a_{ij} = 0$ or $a_{ij} = 2$ and, by the dimensions of the blocks, $a_{ji} \in \{0, 2\}$ and $a_{ji} = 0$, respectively. On the other hand, if a_{ij} is an entry in $A_T^+(A_T^-)^T$, then it can take any value 0, 1 or 2 and the a_{ji} equals 2 or 0, 1, 0, respectively. Thus,

double arcs indexed, say, by (k,l) between vertices could be combined into edges of an undirected graph (with no loops and multiple edges). However, in this way we construct a combinatorial graph which does not take into account that if ε^k and ε^l are combined into one edge e of Γ , their orientations must be the same. Thus, if $(a_{ij}, a_{ji}) = (2,0)$ determines the pair of indices k, l according to (43), then both arcs ε^k and ε^l of Γ run from \mathbf{v}_j to \mathbf{v}_i and the components k and l of the solution flow concurrently along e. By assumption, $k, l \in J^+$ or $k, l \in J^-$. In the first case, we associate \mathbf{v}_j with 0 and \mathbf{v}_i with 1 and we have (v_k, v_l) on e, in agreement with the orientation. Otherwise, we associate \mathbf{v}_j with 1 and \mathbf{v}_i with 0 and we have (ϖ_k, ϖ_l) on e. On the other hand, if $(a_{ij}, a_{ji}) = (1, 1)$ then, by assumption, either $k \in J^+$ and $l \in J^-$ or $k \in J^-$ and $l \in J^+$ and the components k and l flow countercurrently. Again, in the first case, $k \in J^+$ and ε^k running from \mathbf{v}_j to \mathbf{v}_i requires \mathbf{v}_j to be associated with 0 and \mathbf{v}_i with 1, while $l \in J^-$ and ε^l running from \mathbf{v}_i to \mathbf{v}_j also requires \mathbf{v}_j to be associated with 0 and \mathbf{v}_i with 1. Thus, we have (v_k, ϖ_l) on e. Otherwise, we associate \mathbf{v}_j with 1 and \mathbf{v}_i with 0 and we have (ϖ_k, v_l) on e.

Finally, the assumption $c_k \neq c_l$ in the first case of assumption (43) ensures that the resulting system is hyperbolic on each edge.

Example 3. Let us consider the system

$$\partial_t v_j + c_j \partial_x v_j = 0, \quad 1 \le j \le 4,$$

$$\partial_t \varpi_j - c_j \partial_x \varpi_j = 0, \quad 5 \le j \le 6,$$
(44)

where $c_i > 0$, with boundary conditions

$$\begin{pmatrix}
0 & 1 & 1 & 0 & 0 & 0 \\
1 & 0 & 0 & 0 & 0 & 0 \\
1 & 1 & 0 & 0 & 0 & 0 \\
0 & 0 & 1 & 1 & 0 & 0 \\
0 & 0 & 0 & 0 & 1 & 0 \\
0 & 0 & 0 & 0 & 0 & 1
\end{pmatrix}
\begin{pmatrix}
v_1(0) \\ v_2(0) \\ v_3(0) \\ v_4(0) \\ \varpi_5(1) \\ \varpi_6(1)
\end{pmatrix} = \begin{pmatrix}
0 & 0 & 0 & 0 & 0 & 0 \\
0 & 0 & 0 & 0 & 0 & 0 \\
0 & 0 & 0 & 0 & 0 & 0 \\
0 & 0 & 0 & 0 & 0 & 0 \\
1 & 1 & 0 & 0 & 0 & 1 \\
0 & 0 & 1 & 1 & 1 & 0
\end{pmatrix}
\begin{pmatrix}
v_1(1) \\ v_2(1) \\ v_3(1) \\ v_4(1) \\ \varpi_5(0) \\ \varpi_6(0)
\end{pmatrix}. (45)$$

Thus,

Thus, there is a multi digraph Γ for which A is the adjacency matrix of $L(\Gamma)$. There is no sink and to determine the structure of the sources, we observe that

$$\mathbf{\Xi}_{out}^{S} = \begin{pmatrix} 0 & 1 & 1 & 0 \\ 1 & 0 & 0 & 0 \\ 1 & 1 & 0 & 0 \\ 0 & 0 & 1 & 1 \end{pmatrix} \quad \text{and so} \quad \mathbf{\Xi}^{S} = \left(\widehat{\mathbf{\Xi}_{out}^{S}}\right)^{T} \widehat{\mathbf{\Xi}_{out}^{S}} = \begin{pmatrix} 1 & 1 & 0 & 0 \\ 1 & 1 & 1 & 0 \\ 0 & 1 & 1 & 1 \\ 0 & 0 & 1 & 1 \end{pmatrix}.$$

This matrix is irreducible and thus we have one source. Therefore

$$A^{+} = \left(\begin{array}{ccccc} 1 & 1 & 0 & 0 & 0 & 1 \\ 0 & 0 & 1 & 1 & 1 & 0 \\ 0 & 0 & 0 & 0 & 0 & 0 \end{array}\right), \qquad A^{-} = \left(\begin{array}{ccccc} 0 & 0 & 0 & 0 & 1 & 0 \\ 0 & 0 & 0 & 0 & 0 & 1 \\ 1 & 1 & 1 & 1 & 0 & 0 \end{array}\right)$$

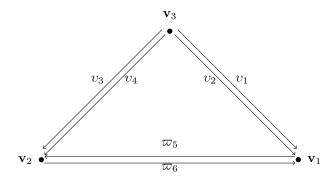


FIGURE 2. The reconstructed multi digraph Γ . It is seen that it cannot describe a flow on Γ as ϖ_5 and ϖ_6 must flow in the same direction.

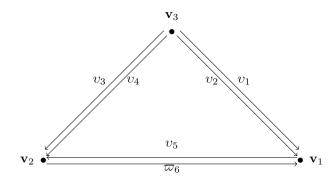


FIGURE 3. The reconstructed multi digraph Γ for (46), (47)

and consequently

$$A = \begin{pmatrix} 0 & 1 & 2 \\ 1 & 0 & 2 \\ \hline 0 & 0 & 0 \end{pmatrix}.$$

Further,

$$\begin{aligned} & \text{supp } \boldsymbol{a}_1^{+,r} = \{1,2,6\}, \text{ supp } \boldsymbol{a}_2^{+,r} = \{3,4,5\}, \\ & \text{supp } \boldsymbol{a}_1^{-,r} = \{5\}, \text{ supp } \boldsymbol{a}_2^{-,r} = \{6\}, \text{ supp } \boldsymbol{a}_3^{-,r} = \{1,2,3,4\}, \end{aligned}$$

hence, by (41),

$$(a_{12} \mapsto \{6\}, a_{21} \mapsto \{5\}), (a_{13} \mapsto \{1, 2\}, a_{31} \mapsto \emptyset), (a_{23} \mapsto \{3, 4\}, a_{32} \mapsto \emptyset).$$

To reconstruct Γ , we see that ε^5 and ε^6 should be combined into a single edge e. However, since $J^+ = \{1, 2, 3, 4\}, J^- = \{5, 6\}$, the flow along ε^5 runs from 1 to 0 and hence \mathbf{v}_1 should correspond to 1 in the parametrization, while \mathbf{v}_2 to 0. On the other hand, ε^6 runs also from 1 to 0 but from \mathbf{v}_2 to \mathbf{v}_1 and hence \mathbf{v}_2 should correspond to 1, while \mathbf{v}_1 to 0. This contradiction is in agreement with the violation of assumption (43) as $(a_{12}, a_{21}) = (1, 1)$ but in the corresponding (k, l) = (6, 5), both k and l belong to J^- .

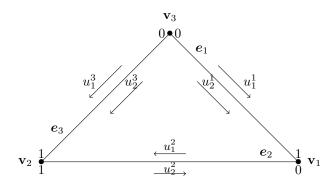


FIGURE 4. A network Γ realizing the flow (48), (49)

Consider a small modification of (44), (45),

$$\partial_t v_j + c_j \partial_x v_j = 0, \quad 1 \le j \le 5,$$

$$\partial_t \varpi_6 - c_6 \partial_x \varpi_6 = 0,$$
(46)

 $c_i > 0$, with the last two boundary conditions of (45) accordingly changed to

$$v_5(0) - v_1(1) - v_2(1) - \varpi_6(0) = 0,$$

$$\varpi_6(1) - v_3(1) - v_4(1) - v_5(1) = 0.$$
(47)

The matrices Ξ_{out} , Ξ_{in} , Ξ^{S} , A^{+} , A^{-} and A are the same as above and thus the multi digraph Γ is the same as before. However, this time on ε^{5} we have the flow v_{5} , occurring from 0 to 1 and thus ε^{5} and ε^{6} can be combined with a parametrization running from 0 at \mathbf{v}_{1} to 1 at \mathbf{v}_{2} . Assuming $c_{1} > c_{2}$, $c_{3} > c_{4}$, we identify $u_{1}^{1} = v_{1}$, $u_{2}^{1} = v_{2}$, $u_{1}^{3} = v_{3}$, $u_{2}^{3} = v_{4}$, $u_{1}^{2} = v_{5}$, $u_{2}^{2} = \varpi^{6}$ and write (46) as a system of 2×2 hyperbolic systems on a graph $\Gamma = (\{\mathbf{v}_{1}, \mathbf{v}_{2}, \mathbf{v}_{3}\}, \{e_{1}, e_{2}, e_{3}\})$ of the form

$$\begin{aligned}
\partial_t u_1^1 + c_1 \partial_x u_1^1 &= 0, & \partial_t u_1^2 + c_5 \partial_x u_1^2 &= 0, & \partial_t u_1^3 + c_3 \partial_x u_1^3 &= 0, \\
\partial_t u_2^1 + c_2 \partial_x u_2^1 &= 0, & \partial_t u_2^2 - c_6 \partial_x u_2^2 &= 0, & \partial_t u_2^3 + c_4 \partial_x u_2^3 &= 0,
\end{aligned} (48)$$

with boundary conditions at

$$\mathbf{v}_{1} : \begin{vmatrix} u_{1}^{2}(0) - u_{1}^{1}(1) - u_{2}^{1}(1) - u_{2}^{2}(0) = 0, \\ \mathbf{v}_{2} : u_{2}^{2}(1) - u_{1}^{3}(1) - u_{2}^{3}(1) - u_{1}^{2}(1) = 0, \\ u_{1}^{2}(0) + u_{1}^{3}(0) = 0, \\ v_{3} : \begin{aligned} u_{1}^{1}(0) &= 0, \\ u_{1}^{1}(0) + u_{2}^{1}(0) &= 0, \\ u_{1}^{3}(0) + u_{2}^{3}(0) &= 0. \end{aligned}$$

$$(49)$$

Appendix A. **Line digraphs.** Consider a digraph G (possibly with multiple arcs but with no loops) and its line graph L(G). For both G and L(G) we consider their adjacency matrices $\mathsf{A}(G)$ and $\mathsf{A}(L(G))$. The matrix $\mathsf{A}(L(G))$ is always binary, with zeroes on the diagonal. Not any binary matrix is the adjacency matrix of a line graph, see [3, 6]. In fact, we have

Proposition 4. [6, Thm. 2.4.1] A binary matrix A is the adjacency matrix of a line digraph of a multi digraph if and only if all diagonal entries are 0 and any two columns (equivalently rows) of A are either equal or orthogonal (as vectors).

For our analysis, it is important to understand the reconstruction of G from a matrix $A = (a_{ij})_{1 \le i,j \le m}$ satisfying the above conditions. As in (29), we write

$$A = (a_{ij})_{1 \le i,j \le m} = (a_i^c)_{1 \le j \le m} = (a_i^r)_{1 \le i \le m}.$$

If for some i_1 we have $\mathsf{a}_{i_1j_1} = \ldots = \mathsf{a}_{i_1j_k} = 1$, then it means that e_{j_1}, \ldots, e_{j_k} join e_{i_1} and thus they must be incident to the same vertex \mathbf{v} and all e_{i_l} for which $\mathsf{a}_{i_lj_1} = 1$ (and thus all $\mathsf{a}_{i_lj_p} = 1$ for $p = 1, \ldots, k$) are outgoing from \mathbf{v} . We further observe that all zero rows can be identified with source(s). Similarly, zero columns correspond to sinks. If $\mathbf{a}_i^c = \mathbf{a}_i^r = 0$ for some j, then e_j connects a source to a sink.

Using the adjacency matrix of a line digraph, we cannot determine how many sources or sinks the original graph could have without additional information. We can lump all potential sources and sinks into one source and one sink, we can have as many sinks and sources as there are zero columns and rows, respectively, or we can subdivide the arcs into some intermediate arrangement. We describe a construction with one source and one sink and indicate its possible variants.

We introduce $V_1^{in}=\{r\in\{1,\ldots,m\};\ \boldsymbol{a}_r^c=\boldsymbol{a}_1^c\}$ and, inductively, $V_k^{in}=\{r\in\{1,\ldots,m\};\ \boldsymbol{a}_r^c=\boldsymbol{a}_{j_k}^c,j_k=\min\{j;\ j\notin\bigcup_{1\leq p\leq k-1}V_p^{in}\}\}$ and the process terminates at N' such that $\bigcup_{1\leq p\leq N'}V_p^{in}=\{1,\ldots,m\}$. In the same way, $V_1^{out}=\{l\in\{1,\ldots,m\};\ \boldsymbol{a}_l^r=\boldsymbol{a}_1^r\}$ and $V_k^{out}=\{l\in\{1,\ldots,m\};\ \boldsymbol{a}_l^r=\boldsymbol{a}_{j_k}^r,j_k=\min\{j;\ j\notin\bigcup_{1\leq p\leq k-1}V_p^{out}\}\}$ and the process terminates at M' such that $\bigcup_{1\leq p\leq M'}V_p^{out}=\{1,\ldots,m\}$. In other words, $\{V_j^{in}\}_{1\leq j\leq N'}$ and $\{V_i^{out}\}_{1\leq i\leq M'}$ represent the vertices of G through incoming and outgoing arcs, respectively. If there are any zero rows in G, then we swap the corresponding set $V_{j_0}^{out}$ with the last set $V_{M'}^{out}$. In this way, $V_{M'}^{out}$ represents all arcs outgoing from sources (if they exist). For this construction, we represent them as coming from a single source but other possibilities are allowed, see Remark 5. Similarly, if there are any zero columns, we swap the corresponding set $V_{j_0}^{in}$ with $V_{N'}^{in}$, that is, $V_{N'}^{in}$ represents the arcs incoming to sink(s). Then, we denote

$$M := \begin{cases} M' & \text{if} \quad V_{M'}^{out} = \{j; \ \boldsymbol{a}_{j}^{r} \neq 0\}, \\ M' - 1 & \text{if} \quad V_{M'}^{out} = \{j; \ \boldsymbol{a}_{j}^{r} = 0\}, \end{cases}$$

$$N := \begin{cases} N' & \text{if} \quad V_{N'}^{in} = \{j; \ \boldsymbol{a}_{j}^{c} \neq 0\}, \\ N' - 1 & \text{if} \quad V_{N'}^{in} = \{j; \ \boldsymbol{a}_{j}^{c} = 0\}. \end{cases}$$
(A.1)

Thus, we see that the number of internal (or transient) vertices, that is, which are neither sources nor sinks is n:=M=N. For such vertices it is important to note that, in general, V_j^{out} and V_j^{in} , $1 \leq j \leq n$, do not represent the same vertex. To combine V_i^{out} and V_j^{in} into the same vertex, we have, for $1 \leq i, j \leq n$,

$$\mathbf{v}_j = \{V_j^{in}, V_i^{out}\}, \qquad a_{i_p j_r} = 1 \text{ for some/any } i_p \in V_i^{out}, j_r \in V_j^{in}.$$
 (A.2)

With this notation, we present a more algorithmic way of reconstructing G from A. First, we collapse equal rows of A into a single row of A^+ and equal columns of A into a single column and then take the transpose to get A^- . Mathematically, let \mathbb{I}^+ be a set of indices such that $\mathbb{I}^+ \cap V_i^{out}$ consists of exactly one point for each $1 \leq i \leq M'$ and ordered by the order of $\{V_i^{out}\}$. Similarly, let \mathbb{I}^- be a set of indices such that $\mathbb{I}^- \cap V_i^{in}$ consists of exactly one point for each $1 \leq i \leq N'$. We order \mathbb{I}^- consistently with \mathbb{I}^+ , namely, if $i_k \in \mathbb{I}^+$ and $j_k \in \mathbb{I}^-$ are the k-th indices in \mathbb{I}^+ and \mathbb{I}^- , respectively, then $i_k \in V_k^{out}$ and $j_k \in V_j^{in}$ with j related to k by (A.2), that is, $\{V_k^{out}, V_j^{in}\}$ determines the same vertex \mathbf{v}_k . As mentioned above, possible zero

rows correspond to the highest indices. With this, we define

$$\mathsf{A}^+ = (\boldsymbol{a}_i^r)_{i \in \mathbb{I}^+}, \qquad \mathsf{A}^- = \left((\boldsymbol{a}_j^c)_{j \in \mathbb{I}^-} \right)^T. \tag{A.3}$$

We see now that each row of A^+ corresponds to a vertex and each column of A^+ corresponds to an incoming arc. If there are zero rows in A, there is a zero row at the bottom of A⁺ showing the presence of a (single) source. The presence of a sink is indicated by zero columns in A⁺. Similarly, each row of A⁻ corresponds to a vertex with arcs outgoing from it represented by nonzero entries in this row, in columns with indices corresponding to the indices of the arcs. If there are zero columns in A, they appear as a zero row in A-, which represents a (single) sink. Possible sources are visible in A⁻ as zero columns. However, what is important is that even though we lumped all sources and sinks into one single source and a single sink, the zero columns in A⁺ and A⁻ keep track of the arcs going into the sink or out of the source, respectively. Unless there are no sources and sinks, A⁺ and A⁻ are not the incoming and outgoing incidence matrices of a graph (for the definition of these, see e.g. [3]). Indeed, A⁺ does not contain sinks that, clearly, are part of the incoming incidence matrix. Similarly, A⁻ does not include sources. If we keep our requirement that there is only one sink and one source, then we add one row to A^+ and one to A^- to represent the sink and the source, respectively. We use convention that, if both the sink and the source are present, the source is the last but one row and the sink is the last one. To determine the entries we use the required property of the incidence matrices, that there is exactly one non-zero entry in each column (expressing the fact that each arc has a unique tail and a unique head). Thus, we put 1 in the added rows in any column that was zero in A^+ (resp. A^-). We denote such extended matrices by A^+ and A^- . It is easy to see that the following result is true.

Proposition 5. A^+ and A^- are, respectively, incoming and outgoing incidence matrices of a multi digraph G having A as the adjacency matrix of L(G).

Proof. Since each column of A^+ and A^- contains 1 only in one row, we can construct a multi digraph G from them using $\mathsf{A}(G) = A^+(A^-)^T$ as its adjacency matrix. Since we allow G to be a multi digraph, the entries of $\mathsf{A}(G)$ give the number of arcs joining the vertices. A (k,l) entry in $\mathsf{A}(G)$ is given by $\boldsymbol{a}_k^{+,r} \cdot \boldsymbol{a}_l^{-,r}$ and, by construction, $\boldsymbol{a}_k^{+,r}$ is a row in A belonging to \mathbf{v}_k and $\boldsymbol{a}_l^{-,r}$ is a column in A corresponding to \mathbf{v}_l . Nonzero entries in $\boldsymbol{a}_k^{+,r}$ correspond to the arcs incoming to \mathbf{v}_k and nonzero entries in $\boldsymbol{a}_l^{-,r}$ correspond to the arcs outgoing from \mathbf{v}_l so the value of $\boldsymbol{a}_k^{+,r} \cdot \boldsymbol{a}_l^{-,r}$ is the number of nonzero entries occurring at the same places in both vectors and thus the number of arcs from \mathbf{v}_l to \mathbf{v}_k .

The adjacency matrix A(L(G)) is determined as $(A^-)^TA^+$. The entries of this product are given by $\boldsymbol{a}_k^{-,c} \cdot \boldsymbol{a}_l^{+,c}$. Since each column has only one nonzero entry (equal to 1), the product will be either 0 or 1. It is 1 if and only if there is i (exactly one) such that the entry 1 appears as the i-th coordinate of both $\boldsymbol{a}_k^{-,c}$ and $\boldsymbol{a}_l^{+,c}$. Now, by construction, $a_{ik}^- = 1$ if and only if $k \in V_i^{out}$ and $a_{il}^+ = 1$ if and only if $l \in V_j^{in}$, where the correspondence between j and i is determined by (A.2). This is equivalent to $a_{kl} = 1$.

Remark 5. Assume that A has k zero rows and l zero columns. We cannot identify the numbers of sinks and sources from A without additional information. Above, we lumped all sources and all sinks into one source and one sink, respectively, but

sometimes we require more flexibility. As we know, the k zero rows in A become k zero columns in A^- associated with the arcs outgoing from sources. In a similar way, the l zero columns in A stay to be l zero columns in A^+ associated with the arcs incoming to sinks. We can group these arcs in an arbitrary way, with each group corresponding to a source or a sink, respectively. Assume we wish to have \bar{k} sources and \bar{l} sinks. Then, we build the corresponding matrix A^+ by adding $\bar{k}-1$ zero rows for the sources to A^+ and \bar{l} rows corresponding to sinks, which will consist of zeroes everywhere apart from the columns that were zero columns in A^+ ; in these columns we put 1s in such a way that each column contains only one nonzero entry (and zeroes elsewhere). Then, columns having 1 in a particular row will represent the arcs incoming to a given sink. In exactly the same way we extend A^- , by creating $\bar{l}-1$ zero rows for the sinks and \bar{k} rows for the sources. In this way, we construct the following incoming and outgoing incidence matrices, respectively, A^+ and A^- that, by a suitable permutation of columns, can be written as

$$\bar{A}^{+} := A^{+}P = \begin{pmatrix} A_{T}^{+} & A_{S}^{+} & 0 & 0 \\ \hline 0 & 0 & 0 & 0 \\ \hline 0 & 0 & Z_{S} & Z \end{pmatrix},$$

$$\bar{A}^{-} := A^{-}P = \begin{pmatrix} A_{T}^{-} & 0 & 0 & A_{Z}^{-} \\ \hline 0 & S & S_{Z} & 0 \\ \hline 0 & 0 & 0 & 0 \end{pmatrix},$$

where P is the required permutation matrix and, in both cases, the first group of columns have indices corresponding to V_i^{in} , $1 \le i \le n$ (resp. V_j^{out} , $1 \le j \le n$), the second group corresponds to the arcs incoming from the sources to the transient vertices, the third group combines arcs connecting sources and sinks and the last group corresponds to the sinks fed by the transient vertices. We observe that the number of columns in each group in A^- and A^+ is the same. Since

$$\bar{A}^+(\bar{A}^-)^T = (A^+P)(A^-P)^T = A^+PP^T(A^-)^T = A^+A^-,$$

as $P^T = P^{-1}$, see [18, p. 140], for such a digraph G we have

$$A(G) = A^{+}(A^{-})^{T} = \begin{pmatrix} A_{T}^{+}(A_{T}^{-})^{T} & A_{S}^{+}S^{T} & 0\\ \hline 0 & 0 & 0\\ \hline Z(A_{Z}^{-})^{T} & Z_{S}(S_{Z})^{T} & 0 \end{pmatrix}.$$
(A.4)

Example 4. Consider the networks G_1 and G_2 presented on Fig. 5. We observe that grouping of sources and sinks does not affect the line graph, $L(G_1) = L(G_2)$, see Fig. 6. To illustrate the discussion above, we have

Then,

$$A^{+} = \begin{pmatrix} 1 & 1 & 0 & 1 & 0 & 0 & 0 \\ 0 & 0 & 1 & 0 & 1 & 0 & 0 \\ 0 & 0 & 0 & 0 & 0 & 0 & 0 \end{pmatrix}$$
 (A.6)

and we see that there are two transient (internal) vertices \mathbf{v}_1 and \mathbf{v}_2 with arcs e_1, e_2 and e_4 incoming to \mathbf{v}_1 and arcs e_3 and e_5 are incoming to \mathbf{v}_2 . The last row in A^+ corresponds to source(s) with outgoing arcs e_1, e_2, e_5 and e_7 . We also note that the zero columns in A^+ correspond to arcs e_6 and e_7 that are incoming to sinks. To build A^- , we first collapse the identical columns of A and take the transpose. We see from A that the first row of the transpose corresponds to the incoming arcs e_1, e_2 and e_4 and thus also to vertex \mathbf{v}_1 of A^+ . Hence, there is no need to re-order the rows and so $(\mathsf{A}.3)$ gives

$$A^{-} = \begin{pmatrix} 0 & 0 & 1 & 0 & 0 & 0 & 0 \\ 0 & 0 & 0 & 1 & 0 & 1 & 0 \\ 0 & 0 & 0 & 0 & 0 & 0 & 0 \end{pmatrix}. \tag{A.7}$$

The last row corresponds to sinks and the zero columns inform us that arcs e_1 , e_2 , e_5 and e_7 emanate from sources.

If we want to reconstruct the original graph with one source and one sink, then

and

$$A^{+}(A^{-})^{T} = \begin{pmatrix} 0 & 1 & 2 & 0 \\ 1 & 0 & 1 & 0 \\ 0 & 0 & 0 & 0 \\ 0 & 1 & 1 & 0 \end{pmatrix},$$

which describes the right multi digraph in Fig. 5. On the other hand, we can

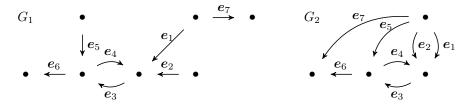


FIGURE 5. Multi digraphs G_1 with 3 sources and two sinks and G_2 with all sources and all sinks grouped into a single source and a single sink

consider two sinks (maximum number, as there are two zero columns in A) and, say, three sources. Then,

and

which describes the left multi digraph in Fig. 5.

It is easily seen that both digraphs have the same line digraph, shown on Fig. 6, whose adjacency matrix is A.

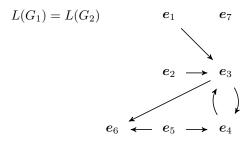


FIGURE 6. The line digraph for both G_1 and G_2

REFERENCES

- F. Ali Mehmeti, Nonlinear Waves in Networks, vol. 80 of Mathematical Research, Akademie-Verlag, Berlin, 1994.
- [2] J. Banasiak and A. Błoch, Telegraph systems on networks and port-Hamiltonians. I. Boundary conditions and well-posednes, Evol. Eq. Control Th., 2021.
- [3] J. Banasiak and A. Falkiewicz, Some transport and diffusion processes on networks and their graph realizability, *Appl. Math. Lett.*, **45** (2015), 25–30.
- [4] J. Banasiak, A. Falkiewicz and P. Namayanja, Semigroup approach to diffusion and transport problems on networks, Semigroup Forum, 93 (2016), 427–443.
- [5] J. Banasiak and P. Namayanja, Asymptotic behaviour of flows on reducible networks, Netw. Heterog. Media, 9 (2014), 197–216.
- [6] J. Bang-Jensen and G. Z. Gutin, Digraphs: Theory, Algorithms and Applications, Springer Science & Business Media, London, 2008.
- [7] G. Bastin and J.-M. Coron, Stability and Boundary Stabilization of 1-D Hyperbolic Systems, vol. 88, Springer, 2016.
- [8] A. Bátkai, M. Kramar Fijavž and A. Rhandi, Positive Operator Semigroups. From Finite to Infinite Dimensions, vol. 257 of Operator Theory: Advances and Applications, Birkhäuser, Cham, 2017.
- [9] R. A. Brualdi, F. Harary and Z. Miller, Bigraphs versus digraphs via matrices, J. Graph Theory, 4 (1980), 51–73.
- [10] B. Dorn, M. Kramar Fijavž, R. Nagel and A. Radl, The semigroup approach to transport processes in networks, Phys. D, 239 (2010), 1416–1421.
- [11] M. K. Fijavž, D. Mugnolo and S. Nicaise, Linear hyperbolic systems on networks: Well-posedness and qualitative properties, ESAIM Control Optim. Calc. Var., 27 (2021), Paper No. 7, 46 pp.
- [12] F. R. Gantmacher, Applications of the Theory of Matrices, Interscience Publishers, Inc., New York; Interscience Publishers Ltd., London, 1959.

- [13] R. Hemminger and L. Beineke, Line graphs and line digraphs, in Selected Topics in Graph Theory I (eds. L. Beineke and R. Wilson), Academic Press, London, 1978, 271–305.
- [14] B. Jacob, K. Morris and H. Zwart, C₀-semigroups for hyperbolic partial differential equations on a one-dimensional spatial domain, J. Evol. Equ., 15 (2015), 493–502.
- [15] B. Jacob and H. J. Zwart, Linear Port-Hamiltonian Systems on Infinite-Dimensional Spaces, vol. 223 of Operator Theory: Advances and Applications, Birkhäuser/Springer Basel AG, Basel, 2012.
- [16] B. Klöss, The flow approach for waves in networks, Oper. Matrices, 6 (2012), 107–128.
- [17] P. Kuchment, Quantum graphs: An introduction and a brief survey, in Analysis on Graphs and its Applications, vol. 77 of Proc. Sympos. Pure Math., Amer. Math. Soc., Providence, RI, 2008, 291–312.
- [18] C. D. Meyer, Matrix Analysis and Applied Linear Algebra, vol. 71, SIAM, Philadelphia, 2000.
- [19] D. Mugnolo, Semigroup Methods for Evolution Equations on Networks, Understanding Complex Systems, Springer, Cham, 2014.
- [20] S. Nicaise, Control and stabilization of 2 × 2 hyperbolic systems on graphs, Math. Control Relat. Fields, 7 (2017), 53–72.
- [21] H. Zwart, Y. Le Gorrec, B. Maschke and J. Villegas, Well-posedness and regularity of hyperbolic boundary control systems on a one-dimensional spatial domain, ESAIM Control Optim. Calc. Var., 16 (2010), 1077–1093.

Received March 2021; revised October 2021; early access December 2021.

E-mail address: jacek.banasiak@up.ac.za
E-mail address: adam.bloch@dokt.p.lodz.pl